

ATTACHMENTS

Community and Corporate Services Committee

Tuesday 8 November 2022

6.00pm

Council Chambers

COMMUNITY & CORPORATE SERVICES COMMITTEE ATTACHMENTS – 08/11/2022

TABLE OF CONTENTS

Report No.	Description	Page No.
CCS486	FINANCIAL ACTIVITY STATEMENT – SEPTEMBER 2022	1
CCS487	LIST OF ACCOUNTS FOR PAYMENT – OCTOBER 2022	11
CCS488	DELEGATED AUTHORITY REPORTS –	30
CCS490	NATIONAL ANZAC CENTRE – Q1 2022-23 REPORT	36
CCS492	CORPORATE BUSINESS PLAN – ANNUAL REVISION	49



CITY OF ALBANY

MONTHLY FINANCIAL REPORT (Containing the Statement of Financial Activity) FOR THE PERIOD ENDED 30 SEPTEMBER 2022

LOCAL GOVERNMENT ACT 1995 LOCAL GOVERNMENT (FINANCIAL MANAGEMENT) REGULATIONS 1996

TABLE OF CONTENTS

Compliation Report

Statement of Financial Activity by Nature or Type

Basis of Prepapration

- Note 1 Explanation of Material Variances
- Note 2 Net Current Funding Position
- Note 3 Cash Investments
- Note 4 Receivables
- Note 5 Capital Acquisitions

CITY OF ALBANY COMPILATION REPORT FOR THE PERIOD ENDED 30 SEPTEMBER 2022

Report Purpose

This report is prepared to meet the requirements of Local Government (Financial Management) Regulations 1996, Regulation 34.

Overview

The opening Surplus/(Deficit) position carried forward from FY21/22 is subject to audit. No other significant matters are noted.

Statement of Financial Activity by reporting nature or type

Shows a Closing Funding Position for the period ended 30 September 2022 of \$40,840,438.

Note: The Statements and accompanying notes are prepared based on all transactions recorded at the time of preparation and may vary.

Preparation	
Prepared by:	P. Martin
	Financial Accountant
Reviewed by:	S. Van Nierop

ed by: <u>S. Van Nierop</u> Manager Finance

Date prepared: 17-Oct-2022

CITY OF ALBANY STATEMENT OF FINANCIAL ACTIVITY BY NATURE OR TYPE FOR THE PERIOD ENDED 30 SEPTEMBER 2022

\$ \$		Ref Note	Original Annual Budget	Revised Annual Budget	YTD Budget (a)	YTD Actual (b)	Var. \$ (b)-(a)	Var. % (b)-(a) /(a)	Var.
Rates 42,130,150 42,130,150 42,036,301 41,993,813 (42,488) (0%) Operating grants, subsidies and contributions 4,850,431 5,630,233 1,177,433 1,189,454 12,021 1% Fees and charges 19,750,395 19,779,592 6,242,326 6,523,071 280,745 4% ▲ Profit on asset disposal 9,348 9,348 - 14,663 14,663 0% Interest Earnings 619,802 1,249,802 384,819 468,759 83,940 22% Other Revenue 194,946 194,946 33,044 30,417 (2,627) (8%) Expenditure from operating activities 67,555,072 68,994,071 49,873,923 50,220,176 (8%) Employee costs (30,602,671) (30,681,671) (7,127,046) (6,346,012) 781,034 (11%) ▼ Materials and contracts (20,843,395) (20,967,008) (4,901,630) (4,817,289) 84,341 (2%) Utility charges (1,808,128) (1,808,128) (146,385) (470,105) (53,720) 13% \$ Depreci	OPERATING ACTIVITIES		\$	\$	\$	\$	\$	%	
Operating grants, subsidies and contributions 4,850,431 5,630,233 1,177,433 1,189,454 12,021 1% Fees and charges 19,750,395 19,779,592 6,242,326 6,523,071 280,745 4% ▲ Profit on asset disposal 9,348 9,348 - 14,663 14,663 0% Interest Earnings 619,802 1,249,802 384,819 468,759 83,940 22% Other Revenue 194,946 194,946 33,044 30,417 (2,627) (8%) Expenditure from operating activities 630,602,671) (30,681,671) (7,127,046) (6,346,012) 781,034 (11%) ▼ Materials and contracts (20,843,395) (20,967,008) (4,901,630) (4,817,289) 84,341 (2%) Utility charges (1,808,128) (1,808,128) (416,385) (470,105) (53,720) 13% Depreciation on non-current assets (17,889,792) (17,889,792) (4,483,908) (4,632,632) (148,724) 3% \$ Insurance expenses <td>Revenue from operating activities</td> <td></td> <td></td> <td></td> <td></td> <td></td> <td></td> <td></td> <td></td>	Revenue from operating activities								
Fees and charges 19,750,395 19,779,592 6,242,326 6,523,071 280,745 4% ▲ Profit on asset disposal 9,348 9,348 - 14,663 14,663 0% Interest Earnings 619,802 1,249,802 384,819 468,759 83,940 22% Other Revenue 194,946 194,946 33,044 30,417 (2,627) (8%) Expenditure from operating activities Employee costs (30,602,671) (30,681,671) (7,127,046) (6,346,012) 781,034 (11%) ▼ Materials and contracts (20,843,395) (20,967,008) (4,901,630) (4,817,289) 84,341 (2%) Utility charges (1,808,128) (1,808,128) (416,385) (470,105) (53,720) 13% Depreciation on non-current assets (17,889,792) (17,889,792) (4,483,908) (4,632,632) (148,724) 3% 4 Finance costs (508,471) (508,471) (15,736) (4,644) 11,092 (70%) Insurance expenses (821,692) (821,692) (158,314) (206,556) (48,242)	Rates		42,130,150	42,130,150	42,036,301	41,993,813	(42,488)	(O%)	
Fees and charges 19,750,395 19,779,592 6,242,326 6,523,071 280,745 4% ▲ Profit on asset disposal 9,348 9,348 - 14,663 14,663 0% Interest Earnings 619,802 1,249,802 384,819 468,759 83,940 22% Other Revenue 194,946 194,946 33,044 30,417 (2,627) (8%) Expenditure from operating activities 63,550,702 68,994,071 49,873,923 50,220,176 88,341 (2,627) (8%) Materials and contracts (20,843,395) (20,967,008) (4,901,630) (4,817,289) 84,341 (2%) Utility charges (1,808,128) (1,808,128) (416,385) (470,105) (53,720) 13% Depreciation on non-current assets (17,889,792) (17,889,792) (4,483,908) (4,632,632) (148,724) 3% 4 Finance costs (508,471) (508,471) (15,736) (4,644) 11,092 (70%) Insurance expenses (821,692) (821,692) (158,314) (206,556) (48,242) 30% 4 </td <td>Operating grants, subsidies and contributions</td> <td></td> <td>4,850,431</td> <td>5,630,233</td> <td>1,177,433</td> <td>1,189,454</td> <td>12,021</td> <td>1%</td> <td></td>	Operating grants, subsidies and contributions		4,850,431	5,630,233	1,177,433	1,189,454	12,021	1%	
Interest Earnings 619,802 1,249,802 384,819 468,759 83,940 22% Other Revenue 194,946 194,946 33,044 30,417 (2,627) (8%) Expenditure from operating activities 67,555,072 68,994,071 49,873,923 50,220,176 ************************************	Fees and charges		19,750,395	19,779,592	6,242,326	6,523,071	280,745	4%	
Other Revenue 194,946 194,946 33,044 30,417 (2,627) (8%) 67,555,072 68,994,071 49,873,923 50,220,176					-				
67,555,072 68,994,071 49,873,923 50,220,176 Expenditure from operating activities Employee costs (30,602,671) (30,681,671) (7,127,046) (6,346,012) 781,034 (11%) ▼ Materials and contracts (20,843,395) (20,967,008) (4,901,630) (4,817,289) 84,341 (2%) Utility charges (1,808,128) (1,808,128) (416,385) (470,105) (53,720) 13% Depreciation on non-current assets (17,889,792) (17,889,792) (4,483,908) (4,632,632) (148,724) 3% ▲ Finance costs (508,471) (508,471) (15,736) (4,644) 11,092 (70%) Insurance expenses (821,692) (821,692) (158,314) (206,556) (48,242) 30%									
Expenditure from operating activities Employee costs (30,602,671) (30,681,671) (7,127,046) (6,346,012) 781,034 (11%) ▼ Materials and contracts (20,843,395) (20,967,008) (4,901,630) (4,817,289) 84,341 (2%) Utility charges (1,808,128) (1,808,128) (416,385) (470,105) (53,720) 13% Depreciation on non-current assets (17,889,792) (17,889,792) (4,483,908) (4,632,632) (148,724) 3% ▲ Finance costs (508,471) (508,471) (15,736) (4,644) 11,092 (70%) Insurance expenses (821,692) (821,692) (158,314) (206,556) (48,242) 30%	Other Revenue						(2,627)	(8%)	
Employee costs (30,602,671) (30,681,671) (7,127,046) (6,346,012) 781,034 (11%) ▼ Materials and contracts (20,843,395) (20,967,008) (4,901,630) (4,817,289) 84,341 (2%) Utility charges (1,808,128) (1,808,128) (416,385) (470,105) (53,720) 13% Depreciation on non-current assets (17,889,792) (17,889,792) (4,483,908) (4,632,632) (148,724) 3% ▲ Finance costs (508,471) (508,471) (15,736) (4,644) 11,092 (70%) Insurance expenses (821,692) (821,692) (158,314) (206,556) (48,242) 30%			67,555,072	68,994,071	49,873,923	50,220,176			
Materials and contracts (20,843,395) (20,967,008) (4,901,630) (4,817,289) 84,341 (2%) Utility charges (1,808,128) (1,808,128) (416,385) (470,105) (53,720) 13% Depreciation on non-current assets (17,889,792) (17,889,792) (4,483,908) (4,632,632) (148,724) 3% Finance costs (508,471) (508,471) (15,736) (4,644) 11,092 (70%) Insurance expenses (821,692) (821,692) (158,314) (206,556) (48,242) 30%									
Utility charges (1,808,128) (1,808,128) (416,385) (470,105) (53,720) 13% Depreciation on non-current assets (17,889,792) (17,889,792) (4,483,908) (4,632,632) (148,724) 3% ▲ Finance costs (508,471) (508,471) (15,736) (4,644) 11,092 (70%) Insurance expenses (821,692) (821,692) (158,314) (206,556) (48,242) 30%	Employee costs		,	, ,	(7,127,046)	(6,346,012)	781,034	(11%)	▼
Depreciation on non-current assets (17,889,792) (17,889,792) (4,483,908) (4,632,632) (148,724) 3% Finance costs (508,471) (508,471) (15,736) (4,644) 11,092 (70%) Insurance expenses (821,692) (821,692) (158,314) (206,556) (48,242) 30%	Materials and contracts		. ,	, ,					
Finance costs(508,471)(508,471)(15,736)(4,644)11,092(70%)Insurance expenses(821,692)(821,692)(158,314)(206,556)(48,242)30%	Utility charges		(1,808,128)	(1,808,128)	(416,385)	(470,105)	(53,720)	13%	
Insurance expenses (821,692) (821,692) (158,314) (206,556) (48,242) 30%	Depreciation on non-current assets		(17,889,792)	(17,889,792)	(4,483,908)	(4,632,632)	(148,724)	3%	
	Finance costs		(508,471)	(508,471)	(15,736)	(4,644)	11,092	(70%)	
Loss on asset disposal (512,080) (512,080) - 137,203 - 137,203 (100%) ▼	Insurance expenses		(821,692)	(821,692)	(158,314)	(206,556)	(48,242)	30%	
	Loss on asset disposal		(512,080)	(512,080)	(137,203)	_	137,203	(100%)	▼
Other expenditure (3,463,109) (3,438,109) (1,098,919) (1,088,872) 10,047 (1%)	Other expenditure		(3,463,109)	(3,438,109)	(1,098,919)	(1,088,872)	10,047	(1%)	
(76,449,338) (76,626,951) (18,339,141) (17,566,110)									
Non-cash amounts excluded from operating activities	Non-cash amounts excluded from operating	activities	· · · · ,						
Add: Depreciation on assets 17,889,792 17,889,792 4,483,908 4,632,632 148,724 3%			17,889,792	17,889,792	4,483,908	4,632,632	148,724	3%	
Add: Loss on disposal of assets 512,080 512,080 137,203 - (137,203) (100%) ▼	Add: Loss on disposal of assets		512,080	512,080	137,203	-	(137,203)	(100%)	▼
Less: Profit of disposal of assets (9,348) - (14,663) (14,663) 0%	Less: Profit of disposal of assets		(9,348)	(9,348)	-	(14,663)	(14,663)	0%	
Less: Implicit Interest 184,709 184,709 4,849 4,192 (657) (14%)	Less: Implicit Interest						(657)	(14%)	
18,577,23318,577,2334,625,9604,622,162			18,577,233	18,577,233	4,625,960	4,622,162			
Amount attributable to operating activities 9,682,967 10,944,353 36,160,742 37,276,228	Amount attributable to operating activities		9,682,967	10,944,353	36,160,742	37,276,228			
INVESTING ACTIVITIES	INVESTING ACTIVITIES								
Non-operating grants, subsidies and contributions 28,540,751 28,075,038 656,301 712,885 56,584 9%	Non-operating grants, subsidies and contribution	ons	28,540,751	28,075,038	656,301	712,885	56,584	9%	
Proceeds from disposal of assets 1,031,000 1,031,000 227,123 61,364 (165,759) (73%) ▼	Proceeds from disposal of assets		1,031,000	1,031,000	227,123	61,364	(165,759)	(73%)	▼
Purchase of property, plant and equipment 5 (13,831,810) (13,286,899) (2,183,739) (1,114,706) 1,069,033 (49%)	Purchase of property, plant and equipment		(13,831,810)	(13,286,899)	(2,183,739)	(1,114,706)	1,069,033	(49%)	
Purchase and construction of infrastructure 5 (42,408,902) (40,885,924) (4,467,033) (1,251,471) 3,215,562 (72%)	Purchase and construction of infrastructure	5	(42,408,902)	(40,885,924)	(4,467,033)	(1,251,471)	3,215,562	(72%)	
Amount attributable to investing activities (26,668,961) (25,066,785) (5,767,348) (1,591,928)	Amount attributable to investing activities		(26,668,961)	(25,066,785)	(5,767,348)	(1,591,928)			
FINANCING ACTIVITIES	FINANCING ACTIVITIES								
Repayment of borrowings (2,020,083) - - - - -	Repayment of borrowings				-	-	-		
Proceeds from borrowings 1,495,000 - - - - -					-	-	-		
Proceeds from self-supporting loans 14,163 14,163					-	-	-		
Payments for principal portion of lease liabilities (189,578) (189,578) (47,376) (47,106) 271 (1%)		;			(47,376)	(47,106)	271	(1%)	
Transfers to reserves (restricted assets) (15,012,910) (17,046,421) - <td></td> <td></td> <td>· · · /</td> <td></td> <td>-</td> <td>-</td> <td>-</td> <td></td> <td></td>			· · · /		-	-	-		
Transfers from reserves (restricted assets) 26,596,380 26,583,726 - -					-	-	-		
Amount attributable to financing activities 10,882,972 8,836,807 (47,376) (47,106)	Amount attributable to financing activities		10,882,972	8,836,807	(47,376)	(47,106)			
Surplus/(Deficit) for current financial year (6,103,022) (5,285,625) 30,346,018 35,637,194	Surplus/(Deficit) for current financial year		(6,103,022)	(5,285,625)	30,346,018	35,637,194			
Surplus/(Deficit) at start of financial year 6,103,022 5,285,625 5,285,625 5,203,245 (82,380) (2%)	Surplus/(Deficit) at start of financial year		6,103,022	5,285,625	5,285,625	5,203,245	(82,380)	(2%)	
Surplus/(Deficit): closing funding position - 35,631,643 40,840,438	Surplus/(Deficit): closing funding position		-	-	35,631,643	40,840,438			

CITY OF ALBANY NOTES TO THE STATEMENT OF FINANCIAL ACTIVITY FOR THE PERIOD ENDED 30 SEPTEMBER 2022

BASIS OF PREPARATION

BASIS OF PREPARATION

The City has reclassified a small number of accounts for comparative purposes. The impact of these reclassifications are considered minor and immaterial and have been made to improve the reporting alignment of the monthly financial report and the annual financial statements.

REPORT PURPOSE

This report is prepared to meet the requirements of *Local Government (Financial Management) Regulations 1996*, *Regulation 34*. Note: The statements and accompanying notes are prepared based on all transactions recorded at the time of preparation and may vary due to transactions being processed for the reporting period after the date of preparation.

BASIS OF ACCOUNTING

This statement comprises a special purpose financial report which has been prepared in accordance with Australian Accounting Standards (as they apply to local governments and not-for-profit entities) and Interpretations of the Australian Accounting Standards Board, and the *Local Government Act 1995* and accompanying regulations.

The Local Government (Financial Management) Regulations 1996 take precedence over Australian Accounting Standards. Regulation 16 prohibits a local government from recognising as assets Crown land that is a public thoroughfare, such as land under roads, and land not owned by but under the control or management of the local government, unless it is a golf course, showground, racecourse or recreational facility of State or regional significance. Consequently, some assets, including land under roads acquired on or after 1 July 2008, have not been recognised in this financial report. This is not in accordance with the requirements of AASB 1051 Land Under Roads paragraph 15 and AASB 116 Property, Plant and Equipment paragraph 7.

Accounting policies which have been adopted in the preparation of this financial report have been consistently applied unless stated otherwise. Except for cash flow and rate setting information, the report has been prepared on the accrual basis and is based on historical costs, modified, where applicable, by the measurement at fair value of selected non-current assets, financial assets and liabilities.

PREPARATION TIMING AND REVIEW

Date prepared: All known transactions up to 30 September 2022

SIGNIFICANT ACCOUNTING POLICES

CRITICAL ACCOUNTING ESTIMATES

The preparation of a financial report in conformity with Australian Accounting Standards requires management to make judgements, estimates and assumptions that effect the application of policies and reported amounts of assets and liabilities, income and expenses. The estimates and associated assumptions are based on historical experience and various other factors that are believed to be reasonable under the circumstances; the results of which form the basis of making the judgements about carrying values of assets and liabilities that are not readily apparent from other sources. Actual results may differ from these estimates.

THE LOCAL GOVERNMENT REPORTING ENTITY

All funds through which the City controls resources to carry on its functions have been included in the financial statements forming part of this financial report.

In the process of reporting on the local government as a single unit, all transactions and balances between those funds (for example, loans and transfers between funds) have been eliminated.

All monies held in the Trust Fund are excluded from the financial statements.

GOODS AND SERVICES TAX

Revenues, expenses and assets are recognised net of the amount of GST, except where the amount of GST incurred is not recoverable from the Australian Taxation Office (ATO). Receivables and payables are stated inclusive of GST receivable or payable. The net amount of GST recoverable from, or payable to, the ATO is included with receivables or payables in the statement of financial position. Cash flows are presented on a gross basis. The GST components of cash flows arising from investing or financing activities which are recoverable from, or payable to, the ATO are presented as operating cash flows.

ROUNDING OFF FIGURES

All figures shown in this statement are rounded to the nearest dollar.

CITY OF ALBANY NOTES TO THE STATEMENT OF FINANCIAL ACTIVITY FOR THE PERIOD ENDED 30 SEPTEMBER 2022

NOTE 1 EXPLANATION OF MATERIAL VARIANCES TO YTD BUDGET IN EXCESS OF \$100,000

	Var. \$	Var. % Var.	Timing/ Permanent	Explanation of Variance
OPERATING ACTIVITIES				
Revenue from operating activities				
Rates	(42,488)	0%		No material variance.
Operating grants, subsidies and contributions	12,021	1%		No material variance.
Fees and charges	280,745	4% 🔺	Timing	Fees and charges income recognised for the period ending Q1 FY22/23 is tracking \$312k (4.79%) higher than for the same period in FY21/22 & \$977k (14.98%) higher than for the same period in FY20/21. Business units with notable positive deviations to YTD budget include Hanrahan Rd (landfill charges) \$121k (22.4%) & the Airport (landing fees) \$83k (17.7%).
Profit on Asset disposal	14,663	0%		No material variance.
Interest earnings	83,940	22%		No material variance.
Other revenue	(2,627)	-8%		No material variance.
Expenditure from operating activities				
Employee costs	781,034	-11% 🔻	Timing	The budget incorporates a salary increase in line with the City's offer to staff as part of Enterprise Bargaining, budgeted from 1 July 2022. An agreement has not been reached and bargaining is continuing.
Materials and contracts	84,341	-2%		No material variance.
Utility charges	(53,720)	13%		No material variance.
Depreciation on non-current assets	(148,724)	3% 🔺	Timing	Variance is resultant from an increase in depreciation charges following the revaluation of Infrastructure and Building type assets conducted for the period ending 30 June 2022. Variance is to be addressed in the next budget review.
Finance costs	11,092	-70%		No material variance.
Insurance expenses	(48,242)	30%		No material variance.
Loss on asset disposal	137,203	-100% 🔻	Timing	All YTD PPE disposals made in accordance with the City's fleet replacement program have been sold at a profit. This is primarily attributable to the buoyant market for second hand vehicles observed in Western Australia.
Other expenditure	10,047	-1%		No material variance.

NOTE 1 (Continued) EXPLANATION OF MATERIAL VARIANCES TO YTD BUDGET IN EXCESS OF \$100,000

	Var. \$	Var. %	Var.	Timing/ Permanent	Explanation of Variance
Non-cash amounts excluded from operating activities					
Add: Depreciation on assets	148,724	3%		Timing	Variance is resultant from an increase in depreciation charges following the revaluation of Infrastructure and Building type assets conducted for the period ending 30 June 2022. Variance is to be addressed in the next budget review.
Add: Loss on disposal of assets	(137,203)	-100%	▼	Timing	All YTD PPE disposals made in accordance with the City's fleet replacement program have been sold at a profit. This is primarily attributable to the buoyant market for second hand vehicles observed in Western Australia.
Less: Profit of disposal of assets	(14,663)	0%			No material variance.
Movement in Value of Investments	-	0%			No material variance.
INVESTING ACTIVITIES					
					No material variance.
Non-operating grants, subsidies and contributions	56,584	9%			Income recognition for non-operating grants is directly tied to the achievement of milestones for projects reported in the City's capital works budget under note 5. Reporting variances to budget will exist at various stages throughout the budget cycle.
Proceeds from disposal of assets	(165,759)	-73%	▼	Timing	YTD PPE disposals made in accordance with the City's fleet replacement program are lower than prescribed in the budget. The timing of disposals is largely influenced by the availability of new vehicles & heavy plant, noted global supply shortages in these markets are likely to impact on actual to budget performance throughout the budget cycle.
Purchase of property, plant and equipment	1,069,033	-49%		Timing	Variance is attributable to the timing of expenditure to budget phasing for multiple projects. Several major projects are still in the planning phase & it is anticipated that project expenditure will gain traction in the coming months.
Purchase and construction of infrastructure	3,215,562	-72%		Timing	Variance is attributable to the timing of expenditure to budget phasing for projects in all classes of infrastructure. Multiple major projects are still in the planning or tender phase & funding arrangements are being finalised for others. Works commencing in September & October for several core road projects.
FINANCING ACTIVITIES					
Repayment of borrowings	-				No material variance.
Proceeds from borrowings	-				No material variance.
Proceeds from self-supporting loans	-				No material variance.
Payments for principal portion of lease liabilities	271	-1%			No material variance.
Restricted Cash Utilised	-				No material variance.
Transfers to reserves (restricted assets)	-				No material variance.
Transfers from reserves (restricted assets)	-				No material variance.
Surplus/(Deficit) at start of financial year	(82,380)	-2%		Permanent	Pending audit/final closing position as at 30 June 2022

CITY OF ALBANY NOTES TO THE STATEMENT OF FINANCIAL ACTIVITY FOR THE PERIOD ENDED 30 SEPTEMBER 2022

NOTE 2 NET CURRENT FUNDING POSITION

	Ref Note	FOR THE PERIOD ENDED 30 SEPTEMBER 2022	FOR THE PERIOD ENDED 31 AUGUST 2022	FOR THE PERIOD ENDED 30 SEPTEMBER 2021
		\$	\$	\$
Current Assets				
Cash - Unrestricted		40,894,223	18,552,409	34,758,821
Cash - Restricted		41,259,137	41,236,073	37,259,722
Trade Receivables - Rates and Rubbish	4	20,435,995	46,845,476	18,675,845
Trade Receivables - Other		1,234,555	1,561,331	1,153,081
Inventories		608,168	725,749	1,019,522
Grants Receivable		968,370	968,370	219,000
Other Current Assets		1,163,351	1,444,208	820,667
Other Financial Assets - Self Supporting Loan		14,163	14,163	13,729
		106,577,962	111,347,780	93,920,387
Less: Current Liabilities				
Trade & Other Payables		(11,256,645)	(13,880,941)	(8,386,772)
Contract Liabilities		(6,621,071)	(5,922,080)	(5,866,726)
ROU Liabilities		(142,473)	(158,196)	(135,444)
Borrowings		(2,020,084)	(2,020,084)	(2,303,916)
Provisions		(6,646,602)	(6,705,541)	(5,887,447)
		(26,686,875)	(28,686,842)	(22,580,305)
Adjustments				
Add Back: Borrowings		2,020,084	2,020,084	2,303,916
Add Back: ROU liabilities		142,473	158,196	135,444
Add Back: Head-lease liability amortisation		48	48	-
Add Back: Implicit Interest		4,192	2,816	-
(Less): Cash Backed Reserves		(41,203,283)	(41,120,902)	(37,224,752)
(Less): Other Financial Assets - Self Supporting Loan		(14,163)	(14,163)	(13,729)
		(39,050,649)	(38,953,921)	(34,799,121)
Net Current Funding Position		40,840,438	43,707,017	36,540,961

Net Current Funding Position



COMMENTS:

The Net Current Funding Position (NCFP) for September FY22/23 is \$4.38m (10.71%) higher than for the same period in FY21/22 and \$1.87m (4.56%) higher than for the same period in FY20/21.

This improvement in liquidity is attributable to increased revenue generated from rates, fees & charges and nonoperating grants for the reporting period.

61.500.000

Total:

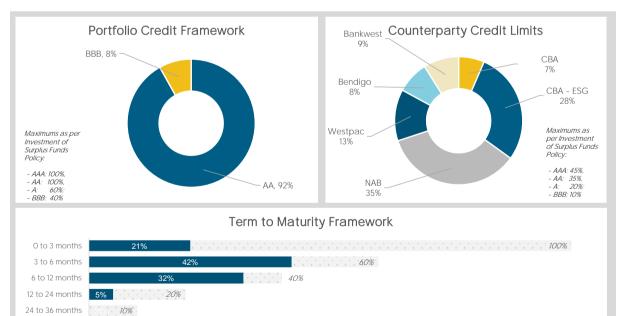
668,536

CITY OF ALBANY NOTES TO THE STATEMENT OF FINANCIAL ACTIVITY FOR THE PERIOD ENDED 30 SEPTEMBER 2022

NOTE 3

CASH INVESTMENTS Interest Deposit Investment Term Amount Expected Institution S&P Rating Investment Type Maturity Invested (\$) Interest (\$) Date Category Rate General Municipal CBA 2 40% 23-Jun-22 21-Oct-22 15.781 AA 3 to 6 months 2 000 000 General Municipal CBA - ESG AA 3.04% 25-Jul-22 25-Nov-22 3 to 6 months 3,000,000 30,733 General Municipal NAB AA 2.95% 31-Aug-22 29-Nov-22 0 to 3 months 3,000,000 21,822 CBA - ESG 31-Aug-22 29-Nov-22 2.500.000 17 445 General Municipal AA 2.83% 0 to 3 months General Municipal Bankwest AA 2.80% 09-Aug-22 09-Dec-22 3 to 6 months 2,000,000 18,718 General Municipal CBA - ESG AA 3.11% 21-Sep-22 20-Dec-22 0 to 3 months 3,000,000 23,005 13-Sep-22 2 000 000 General Municipal Westpac AA 2 50% 13-Jan-23 3 to 6 months 16 712 General Municipal NAB 3.93% 20-Sep-22 18-Apr-23 6 to 12 months 3,000,000 67,833 AA 20,500,000 212,050 Restricted Westpac AA 0.82% 16-May-22 16-Oct-22 3 to 6 months 2,000,000 6,875 Restricted Bankwest AA 0.70% 26-Apr-22 26-Oct-22 6 to 12 months 3,500,000 12,284 CBA - ESG 12 4 5 2 Restricted AA 2 47% 10-Aug-22 10-Nov-22 0 to 3 months 2 000 000 Restricted СВА AA 2.14% 23-May-22 21-Nov-22 3 to 6 months 2,000,000 21,341 22-Aug-22 NAB AA 2.85% 21-Nov-22 0 to 3 months 1,500,000 10,658 Restricted 4 000 000 50 301 Restricted NAB AA 2.55% 08-Jun-22 05-Dec-22 3 to 6 months BBB 2.85% 10-Aug-22 08-Dec-22 3 to 6 months 2,000,000 18,740 Restricted Bendigo 3.00% 12-Aug-22 3,000,000 30,082 NAB AA 12-Dec-22 3 to 6 months Restricted 59.485 Restricted NAB AA 2.95% 27-Jun-22 28-Dec-22 6 to 12 months 4.000.000 CBA - ESG 7,000,000 Restricted AA 3.22% 06-Jul-22 06-Jan-23 6 to 12 months 113,626 28-Sep-22 Restricted Bendigo BBB 3 55% 25- Jan-23 0 to 3 months 1 000 000 Restricted Westpac AA 2.80% 30-Sep-22 28-Jan-23 3 to 6 months 4,000,000 36,822 Restricted Bendigo BBB 2.45% 09-May-22 03-Feb-23 6 to 12 months 2,000,000 36,247 0.60% NAB 14-Sep-21 3 000 000 Restricted AA 14-Sep-23 12 to 24 months 36,000 41,000,000 456,486





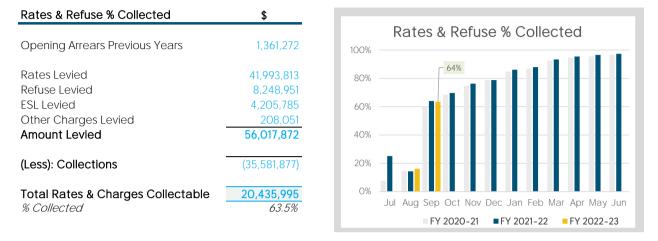
COMMENTS:

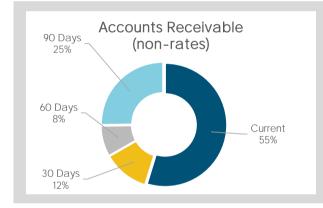
Year-on-year movemen	t in cash inve	stment portfol	lio:	
	FY22/23	FY21/22	\$ MVT	% MVT
Municipal	\$20.5m	\$25.0m	-\$4.5m	-18%
Reserve	\$41m	\$36m	\$5.0m	14%
Total	\$61.5m	\$61.Om	\$.5m	0.8%
Average Return	2.60%	0.27%		2.33%

The negative movement of -\$4.5m in municipal denominated investments year-on-year is attributable to the timing of rates receipts & public holidays. At the time this report was prepared, a positive movement in year-on-year municipal denominated investments was observed.

CITY OF ALBANY NOTES TO THE STATEMENT OF FINANCIAL ACTIVITY FOR THE PERIOD ENDED 30 SEPTEMBER 2022

NOTE 4 RECEIVABLES

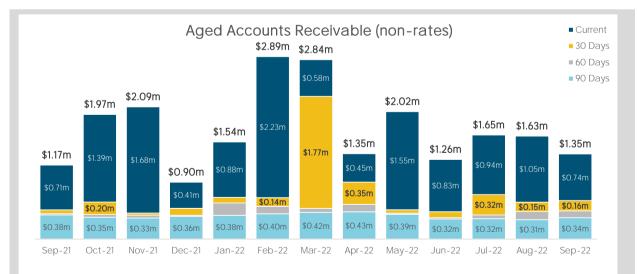




Accounts	Receivable	(non-rates)
,	nooon abio	

	\$	%
Current	737,697	55%
30 Days	161,872	12%
60 Days	108,198	8%
90 Days	339,876	25%
	1,347,643	100%

Amounts shown above include GST (where applicable)



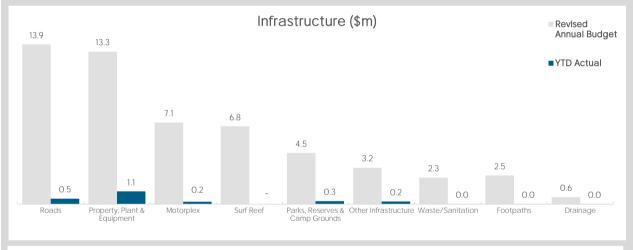
COMMENTS:

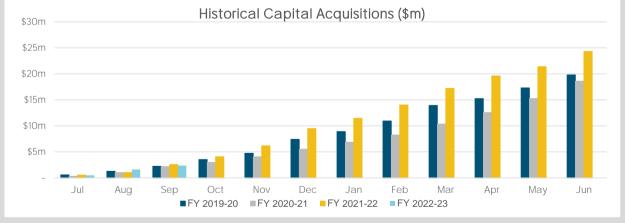
No significant matters noted.

CITY OF ALBANY NOTES TO THE STATEMENT OF FINANCIAL ACTIVITY FOR THE PERIOD ENDED 30 SEPTEMBER 2022

Capital Acquisitions	Original Annual Budget	Revised Annual Budget	YTD Budget (a)	YTD Actual (b)	Var. \$ (b)-(a)	Var. % (b)-(a)/(a)	Var.
	\$	\$	\$	\$	\$	%	
Roads	14,583,223	13,931,230	1,718,896	477,698	(1,241,198)	(72%)	▼
Property, Plant & Equipment	13,831,810	13,286,899	2,183,739	1,114,706	(1,069,033)	(49%)	▼
Motorplex	7,119,502	7,117,125	0	215,578	215,578	-	
Surf Reef	6,781,998	6,781,998	0	0	0		
Parks, Reserves & Camp Grounds	4,788,031	4,461,621	808,905	268,236	(540,669)	(67%)	▼
Other Infrastructure	3,467,697	3,170,829	923,019	238,605	(684,414)	(74%)	▼
Waste/Sanitation	2,310,605	2,310,198	338,882	3,135	(335,747)	(99%)	▼
Footpaths	2,515,590	2,504,000	556,914	22,928	(533,986)	(96%)	▼
Drainage	842,256	608,923	120,417	25,291	(95,126)	(79%)	
Total Capital Acquistions	56,240,712	54,172,823	6,650,772	2,366,177	(4,284,595)	(64%)	▼







COMMENTS:

Total Capital Acquisitions of \$2.35m for Q1 FY22/23 are -\$208k or -9% lower than Q1 FY21/22 where total Capital Acquisitions recorded were \$2.56m.

Per comments provided in Note 1, several major projects are still in the planning or tender phase.

CREDIT CARD TRANSACTIONS DATE PAYEE

DATE				AMOUNT	
26/08/2022	REGIONAL EXPRESS	Flights - Mayor - National Foyer Conference	\$	769.54	
	2 GEOGRAPHE BAYVIEW	Accommodation - Cr Greg Stocks - CinefestOZ	\$	440.00	
26/08/2022	2 JO JOE'S DIAL A PIZZA	Catering - Motorsport Meeting	\$	119.50	
26/08/2022	2 WIX.COM	Monthly Subscription - City of Albany Events App Charge	\$	7.41	
26/08/2022	2 WIX.COM	Domain Subscription - City of Albany Events	\$	106.24	
27/08/2022	2 WIX.COM	Membership Subscription - Great Southern Creative Exchange Website	\$	31.83	
27/08/2022	COMMONWEALTH BANK	International Transaction Fee	\$	0.80	
28/08/2022	SHOPIFY	Forts Store - Online Postal Shipping Rates	\$	14.47	
28/08/2022	2 COMMONWEALTH BANK	International Transaction Fee	\$	0.36	
29/08/2022	INGOT HOTEL	Accommodation - Mayor - National Foyer Conference	\$	172.31	
29/08/2022	SURFERS PARADISE	Accommodation - Mayor - National Foyer Conference	\$	1,445.00	
29/08/2022	TRYBOOKING RECONCILIATION WA	Registration - L Paterson - Reconciliation Yarns	\$	20.50	
30/08/2022	MANAGER XR	Software VR Sets - AVC	\$	350.92	
30/08/2022	2 COMMONWEALTH BANK	International Transaction Fee	\$	8.77	
31/08/2022	2 DOLPHIN QUAY APARTMENT	Refund - Accommodation - J Freeman	-\$	760.00	
31/08/2022	HOTEL AT BOOKING.COM	Accommodation - J Wardell-Johnson and J Freeman - NRM Coastal Conference	\$	717.80	
31/08/2022	REGIONAL EXPRESS	Flights - Deputy Mayor - Coastal Awards	\$	555.34	
31/08/2022	REGIONAL EXPRESS	Flights - S Hunt - National Anzac Centre Advisory Group	\$	388.96	
01/09/2022	QUALITY APARTMENTS BANKSIA	Accommodation - K Baker - WA Museum Visit - National Anzac Centre	\$	396.00	
01/09/2022	QUALITY APARTMENTS BANKSIA	Accommodation - T Church - WA Museum Visit - National Anzac Centre	\$	396.00	
02/09/2022	2 DOLPHIN QUAY APARTMENT	Accommodation - A McEwan	\$	629.54	
02/09/2022	ASIC	ASIC Company Searches	\$	18.00	
02/09/2022	EB STATE NRM AMP COAS	Conference Dinner - J Wardell-Johnson - NRM Coastal Conference	\$	110.00	
02/09/2022	GOOGLE ADS	National Anzac Centre - Google Advertising	\$	0.57	
02/09/2022	2 SP YARNMARKETPLACE	Staff Uniforms - Naidoc	\$	88.86	
02/09/2022	2 WIX.COM	NAC Website Subscription	\$	1,158.04	
02/09/2022	COMMONWEALTH BANK	International Transaction Fee	\$	28.95	
04/09/2022	REZDY	Monthly Subscription - Rezdy - National Anzac Centre	\$	286.99	
05/09/2022	MIDDLETON BEACH HOLIDAY	Accommodation - R Muirhead - National Anzac Centre Advisory Group Chairperson	\$	295.00	
05/09/2022	TARGET	DVD Purchase - School Holiday Program - Community Development	\$	29.00	
05/09/2022	MAILCHIMP	Monthly Marketing Subscription - Communications	\$	652.61	
05/09/2022	EZI AQUA FITNESS	Yearly Membership - AFO ACADEMY- Aqua Fitness - Albany Leisure and Aquatic Centre	\$	190.00	
05/09/2022	WIX.COM	Premium Events Calendar Subscription - National Anzac Centre Website	\$	7.30	
06/09/2022	DROPBOX	Business Standard Plan	\$	302.50	
06/09/2022	REGIONAL EXPRESS	Flights - A Simms - Be Connected Partner Meetup	\$	621.86	
07/09/2022	REGIONAL EXPRESS	Flights - C Jameson - Alternative Communication Technology Workshop	\$	746.44	

CREDIT CARD TRANSACTIONS DATE PAYEE

DATE	ATE PAYEE DESCRIPTION			
07/09/202	2 FACEBOOK	Facebook and Instagram Advertising	\$	81.30
	2 FACEBOOK	Facebook and Instagram Advertising	\$	30.00
	2 ofFICWORKS	Printing - Cr Goode Wake	\$	17.50
08/09/202	2 SOUNDTRACK YOUR BRAND	Albany Leisure & Aquatic Centre - Monthly Subscription - Music Service	\$	37.31
08/09/202	2 COMMONWEALTH BANK	International Transaction Fee	\$	0.93
09/09/202	2 WA GOVERNMENT DMIRS	High Risk Licence Application - A Barker	\$	78.00
09/09/202	2 WA GOVERNMENT DMIRS	High Risk Licence Application - T Lembo	\$	39.00
09/09/202	2 AMPOL ALBANY	Catering Supplies - Ice	\$	25.20
09/09/202	2 VANCOUVER STREET CAFÉ	South Coast Alliance CEO Breakfast	\$	64.00
09/09/202	2 REGIONAL EXPRESS	Flights - D Etherton - National Anzac Centre Advisory Group	\$	491.26
	2 RADICAL FITNESS	Albany Leisure and Aquatic Centre - Monthly Subscription - Music Service	\$	19.95
12/09/202	2 CAFÉ ESPRESSO ONE	Meeting - CEO and Cr Greg Stocks	\$	19.00
12/09/202	2 LOCAL GOVERNMENT	Conference Registration - N Watson - LG Professionals	\$	1,320.00
13/09/202	2 SKYMESH	Internet Provider - Monthly - Cape Riche	\$	54.95
13/09/202	2 CAFÉ ESPRESSO ONE	Meeting - CEO and Cr Paul Terry	\$	10.00
13/09/202	2 REGIONAL EXPRESS	Flights - L Harding - Perth Meeting	\$	406.76
14/09/202	2 HOTEL AT BOOKING.COM	Refund - Accommodation - J Wardell-Johnson and J Freeman	-\$	179.45
14/09/202	2 REGIONAL EXPRESS	Flights - A Sharpe - CEO Connections Forum	\$	728.66
14/09/202	2 REGIONAL EXPRESS	Flights - M Webb - National Anzac Centre Advisory Group	\$	605.92
14/09/202	2 REGIONAL EXPRESS	Flights - R Lowe - National Anzac Centre Advisory Group	\$	566.58
15/09/202	2 BOOKING.COM	Accommodation - J Wardell-Johnson and J Freeman - NRM Coastal Conference	\$	50.00
15/09/202	2 CAFÉ ESPRESSO ONE	Southern Ports Meeting - CEO and P McSweeney	\$	10.00
15/09/202	2 BAY MERCHANTS	Meeting - CEO and Cr Malcolm Traill	\$	23.00
15/09/202	2 COLES ONLINE	Catering - Aboriginal Heritage Reference Group - Bicentenary	\$	50.50
15/09/202	2 BLS*SSPL OUTLOOK	Mail Merge Tool - eRates	\$	136.73
	2 SEBEL MANDURAH	Accommodation - A Goodall - PIA	\$	201.39
	2 TRIBE PERTH	Accommodation - A McEwan - Coastal Groynes Review	\$	170.86
16/09/202	2 REGIONAL EXPRESS	Flights - Cr Paul Terry - Training	\$	440.66
16/09/202	2 LIVE TAXI AUSTRALIA	Taxi Fares - CEO and Miniter Ellison - EA Negotiations	\$	21.10
16/09/202	2 REGIONAL EXPRESS	Flights - A Coles - National Anzac Centre Advisory Group	\$	630.66
16/09/202	2 REGIONAL EXPRESS	Flights - S Hunt - National Anzac Centre Advisory Group	\$	668.88
17/09/202	2 HERTZ AUSTRALIA	Car Hire - Motorsport Park - Alf Barbagallo Raceway Briefing	\$	179.23
17/09/202	2 HERTZ AUSTRALIA	Car Hire - Motorsport Park - Alf Barbagallo Raceway Briefing	\$	51.48
	2 WIX.COM	Subscription - Premium Plan - www.cityofalbanyevents.com	\$	180.05
18/09/202	2 JO JOE'S DIAL A PIZZA	Catering - Strategic Meeting	\$	324.00
19/09/202	2 REGIONAL EXPRESS	Flights - Unknown - Investigation with Regional Express	\$	186.62

CREDIT CARD TRANSACTIONS

DATE	PAYEE	DESCRIPTION		MOUNT
19/09/20	22 VANCOUVER STREET CAFÉ	Meeting - CEO and Cr Delma Baesjou	\$	9.00
20/09/20	22 DOLPHIN QUAY APARTMENT	Refund - Accommodation - A McEwan	-\$	205.00
20/09/20	22 ROYALE PATISSERIE	Catering - Milestone Birthday	\$	65.00
20/09/20	22 SEBEL MANDURAH	Accommodation - Deputy Mayor -Coastal Awards	\$	213.98
20/09/20	22 REZDY	Rezdy Booking Account - Albany Visitors Centre	\$	66.98
20/09/20	22 PALLIATIVE CARE VICTORIA	Volunteer Training Kit - Community Development	\$	75.00
21/09/20	22 BLUE DOG TRAINING	White Card - R Martin	\$	59.00
21/09/20	22 TICKETS-GREAT SOUTHERN	Ticket - Deputy Mayor and Cr Cruse - Great Southern Women October Lunch	\$	59.60
21/09/20	22 DOME ALBANY	Meeting - CEO and Deputy Mayor Smith	\$	9.00
21/09/20	22 MERCURE HOTEL PERTH	Accommodation - A Simms - Be Connected Partner Meetup	\$	251.74
21/09/20	22 WIX.COM	Monthly Subscription - City of Albany Events App Charge	\$	7.41
23/09/20	22 REGIONAL EXPRESS	Flights - E Dionisio - National Anzac Centre Advisory Group	\$	630.66
23/09/20	22 REGIONAL EXPRESS	Flights - B Finlay and L Coyne - WALGA Presentation	\$	1,034.22
23/09/20	22 EB STATE NRM AMP COAS	Refund - Conference Dinner - J Freeman - NRM Coastal Conference	-\$	88.00
23/09/20	22 EB STATE NRM AMP COAS	Refund - Conference Dinner - J Wardell-Johnson - NRM Coastal Conference	-\$	110.00
24/09/20	22 ZOOM.US	Monthly Charge - Zoom Conferencing and Webinar	\$	181.94
25/09/20	22 TICKETS-ALBANYS LONGES	Tickets - Mayor - Ronald McDonald Fundraiser Long Table Lunch	\$	160.00
27/09/20	22 LOCAL GOVERNMENT	Registration - B Findlay - LG Professionals - Great Southern Branch Event	\$	145.00
27/09/20	22 LOCAL GOVERNMENT	Registration - N Watson - LG Professionals - Great Southern Branch Event	\$	120.00

20,774.97

\$

PAYROLL TRANSACTIONS

DATE	DESCRIPTION	AMOUNT
21/09/2022	Salaries	\$ 693,269.56
29/09/2022	Superannuation	\$ 137,148.96
06/10/2022	Salaries	\$ 710,067.59
07/10/2022	Salaries	\$ 324.99
12/10/2022	Superannuation	\$ 136,109.59
		\$ 1,676,920.69
CHEQUE TRANSACTIONS DATE CHEQUE NAME	DESCRIPTION	AMOUNT
14/09/2022 06/10/2022 WATER CORPORATION	Water Isolation Fee - Rufus Street	\$ 1,548.69
		\$ 1,548.69

CITY OF ALBANY TRUST, CHEQUES AND ELECTRONIC FUND TRANSFER PAYMENTS FOR THE PERIOD ENDING 15 OCTOBER 2022

ELECTRONIC FUND TRANSFER PAYMENTS

EFT	DATE	NAME	DESCRIPTION	AMOUNT
EFT161938	06/10/202	2 @THE POOLSIDE	Tea / Coffee Supplies	\$ 234.30
EFT161813		2 30 FOOT DROP	Disability Awareness Training	\$ 18,700.00
EFT161829		2 56 SOUTH PTY LTD	Adjust Telstra Lids	\$ 1,100.00
EFT161627		2 A & S HART	Refund	\$ 40.00
EFT161968		2 A & S VOLLMER	Rates Refund	\$ 870.86
EFT161881		2 A GOODALL	Staff Reimbursement	\$ 173.17
EFT162080		2 A LAWRENCE	Rates Refund	\$ 700.00
EFT161646		2 A MCEACHERN	Rates Refund	\$ 1,172.20
EFT162116	13/10/2022		Refund	\$ 150.00
EFT161803		2 A WILLIAMS	Rates Refund	\$ 2,300.88
EFT161976		2 ABA SECURITY AND ELECTRICAL	Electrical / Security Services	\$ 318.30
EFT161710		2 ABBEY'S EARTHMOVING SERVICES	Earthworks	\$ 3,866.50
EFT161977		2 ACCESS ICON PTY LTD	Road Maintenance Materials C18011(A)	\$ 5,670.50
EFT161978		2 ACE ACCOMMODATION ALBANY	Accommodation	\$ 138.00
EFT161556		2 ACME DRYCLEANER & LAUNDRY SERVICES	Drycleaning Services	\$ 37.00
EFT161711		2 ACORN TREES AND STUMPS	Vegetation Management Services C21005(A)	\$ 12,171.50
EFT161979		2 ACORN TREES AND STUMPS	Vegetation Management Services C21005(A)	\$ 920.00
EFT161557		2 AD CONTRACTORS PTY LTD	Plant and Equipment Hire C22008(A) / Road Building Materials C20003(E)	\$ 38,986.96
EFT161712		2 AD CONTRACTORS PTY LTD	Plant and Equipment Hire C22008(A) / Road Building Materials C20003(E)	\$ 44,013.75
EFT161814		2 AD CONTRACTORS PTY LTD	Plant and Equipment Hire C22008(A) / Road Building Materials C20003(E)	\$ 19,856.43
EFT161980		2 AD CONTRACTORS PTY LTD	Plant and Equipment Hire C22008(A) / Road Building Materials C20003(E)	\$ 57,069.00
EFT161558		2 ADVERTISER PRINT	Printing Services	\$ 328.00
EFT161982	13/10/2022	2 ADVERTISER PRINT	Printing Services	\$ 552.00
EFT161896	06/10/2022	2 AFGRI EQUIPMENT AUSTRALIA PTY LTD	Plant Parts and Repairs	\$ 1,419.38
EFT162068		2 AFGRI EQUIPMENT AUSTRALIA PTY LTD	Plant Parts and Repairs	\$ 469.46
EFT161559		2 AFLEX TECHNOLOGY LTD	Pool Inflatable	\$ 18,598.80
EFT161815	06/10/2022	2 WELLSTEAD RURAL SERVICES	Fuel	\$ 66.00
EFT161743	29/09/2022	2 AL CURNOW HYDRAULICS	Vehicle Maintenance / Parts	\$ 1,692.43
EFT161864	06/10/2022	2 AL CURNOW HYDRAULICS	Vehicle Maintenance / Parts	\$ 975.36
EFT161822	06/10/2022	2 ALBANY AGRICULTURAL SOCIETY INCORPORATED	Cleaning / Restocking Amenities	\$ 640.00
EFT161989	13/10/2022	2 ALBANY AGRICULTURAL SOCIETY INCORPORATED	Cleaning / Restocking Amenities	\$ 1,984.02
EFT161826	06/10/2022	2 ALBANY AND REGIONAL VOLUNTEER SERVICE	Grant Funding	\$ 867.15
EFT161619	23/09/2022	2 ALBANY ASPHALT SERVICES	Road Maintenance Materials C22011(A)	\$ 3,556.00
EFT162060	13/10/2022	2 ALBANY ASPHALT SERVICES	Road Maintenance Materials C22011(A)	\$ 18,581.00
EFT161566	23/09/2022	2 ALBANY AUTO ONE	Vehicle Parts / Repairs	\$ 70.00
EFT161990	13/10/2022	2 ALBANY AUTO ONE	Vehicle Parts / Repairs	\$ 165.20
EFT161836	06/10/2022	2 ALBANY BITUMEN SPRAYING	Road Maintenance Supplies / Services C18010(A)	\$ 15,306.00
EFT162010		2 ALBANY BITUMEN SPRAYING	Road Maintenance Supplies / Services C18010(A)	\$ 0.50
EFT161722		2 ALBANY CENTRAL CABINETS PTY LTD	Renovation Services - Councillors Lounge	\$ 13,629.00
EFT161993	13/10/2022	2 ALBANY CITY DANCE CLUB	Community Sponsorship	\$ 2,500.00
EFT161760	20/00/2020	2 ALBANY CITY MOTORS	Vehicle and Plant Parts/Repairs	\$ 1,479.39
	29/09/2022			

DECODUDEION

t - P21019 \$ e \$ Fee \$ lison Hartman Gardens \$ \$	AMOUNT 74,312.67 90.00 5.00 15.00 15.00 15.00 1,750.00 1,750.00 1,850.00 618.90 17,485.60 429.00
e \$ \$ \$ Fee \$ bison Hartman Gardens \$ \$ \$	90.00 5.00 15.00 15.00 517.00 1,750.00 1,850.00 618.90 17,485.60
Fee \$ lison Hartman Gardens \$	5.00 5.00 15.00 517.00 1,750.00 1,850.00 618.90 17,485.60
Fee \$ lison Hartman Gardens \$	5.00 15.00 517.00 1,750.00 1,850.00 618.90 17,485.60
Fee \$ Iison Hartman Gardens \$	15.00 15.00 517.00 1,750.00 1,850.00 618.90 17,485.60
Fee \$ \$ lison Hartman Gardens \$ \$ \$ \$ \$ \$ \$ \$ \$ \$ \$ \$ \$ \$ \$ \$ \$ \$ \$	15.00 517.00 1,750.00 1,850.00 618.90 17,485.60
Fee \$ \$ lison Hartman Gardens \$ \$ \$ \$ \$ \$ \$ \$ \$ \$ \$ \$ \$ \$ \$ \$ \$ \$ \$	517.00 1,750.00 1,850.00 618.90 17,485.60
Fee \$ \$ lison Hartman Gardens \$ \$ \$ \$ \$ \$ \$ \$ \$ \$ \$ \$ \$ \$ \$ \$ \$ \$ \$	1,750.00 1,850.00 618.90 17,485.60
\$ \$ lison Hartman Gardens \$ \$	1,850.00 618.90 17,485.60
lison Hartman Gardens \$ \$ \$	618.90 17,485.60
lison Hartman Gardens \$ \$ \$	17,485.60
\$,
\$	429.00
	0.00
\$	1,260.94
	59.55
ce \$	492.80
ce \$	262.21
C22008(B) \$	8,371.00
C22008(B) \$	440.00
C22008(B) \$	12,463.00
C22008(B) \$	9,086.00
\$	1,540.00
plies \$	1,336.57
plies \$	59.56
\$	167.16
\$	355.48
\$	297.60
\$	263.43
\$	102.93
\$	77.96
\$	2,941.00
	1,868.01
	354.99
	3,414.92
•	14,744.44
+	6,728.35
	7,988.95
	1,992.85
lies C21006	391.65
	1,144.00
lies C21006 \$	286.00
lies C21006 \$	110.00
lies C21006 \$ \$ \$	110.00
er er	ery \$ ery \$ ery \$ ery \$ polies C21006 \$ polies C2100 \$ polies C2100 \$ polies C2100 \$ polies C2100 \$

EFT	DATE NAME	DESCRIPTION		AMOUNT
EFT161998	13/10/2022 ALBANY RECORDS MANAGEMENT	Offsite Storage	\$	1,263.85
EFT161563	23/09/2022 ALBANY RETRAVISION	IT Equipment / Kitchen Supplies	\$	148.00
EFT161719	29/09/2022 ALBANY RETRAVISION	IT Equipment / Kitchen Supplies	\$	348.00
EFT161821	06/10/2022 ALBANY RETRAVISION	IT Equipment / Kitchen Supplies	\$	1,606.95
EFT161986	13/10/2022 ALBANY RETRAVISION	IT Equipment / Kitchen Supplies	\$	748.00
EFT161720	29/09/2022 ALBANY RSL SUB BRANCH	Stock Items - Forts Store	\$	1,836.00
EFT161565	23/09/2022 ALBANY SCREENPRINTERS	Screenprinting Services	\$	461.10
EFT161824	06/10/2022 ALBANY SCREENPRINTERS	Screenprinting Services	\$	5.00
EFT161737	29/09/2022 ALBANY SIGNS	Sign Printing / Supply	\$	1,342.00
EFT161858	06/10/2022 ALBANY SIGNS	Sign Printing / Supply	\$	198.00
EFT162035	13/10/2022 ALBANY SIGNS	Sign Printing / Supply	\$	269.50
EFT161570	23/09/2022 ALBANY SOLAR	Electrical Supplies / Services	\$	230.00
EFT161572	23/09/2022 ALBANY STAINLESS STEEL	Hardware Supplies / Tools	\$	422.40
EFT161819	06/10/2022 ALBANY SWEEP CLEAN	Sweeping Services C18007	\$	9,347.00
EFT161560	23/09/2022 ALBANY TOYOTA	Vehicle Maintenance / Supplies Q20003	\$	530.00
EFT161714	29/09/2022 ALBANY TOYOTA	Vehicle Maintenance / Supplies Q20003	\$	295.00
EFT161794	29/09/2022 ALBANY TYREPOWER	Tyre Supply / Maintenance Q21002	\$	2,934.80
EFT161966	06/10/2022 ALBANY TYREPOWER	Tyre Supply / Maintenance Q21002	\$	2,157.00
EFT162140	13/10/2022 ALBANY TYREPOWER	Tyre Supply / Maintenance Q21002	\$	5,474.55
EFT161984	13/10/2022 ALBANY V-BELT AND RUBBER	Vehicle Parts / Maintenance	\$	1,054.13
EFT161725	29/09/2022 ALBANY VEGETABLES EXPORT GROWERS	Catering	\$	67.90
EFT162142	13/10/2022 ALBANY VETERINARY HOSPITAL PTY LTD	Veterinary Services	\$	544.91
EFT161825	06/10/2022 ALBANY WINDOWS	Timber Reglaze	\$	527.00
EFT162079	13/10/2022 ALBANY WORLD OF CARS	Vehicle Parts / Maintenance	\$	561.21
EFT161573	23/09/2022 ALINTA	Gas Charges	\$	266.30
EFT162056	13/10/2022 ALL TRUCK REPAIRS	Vehicle Parts / Maintenance Q21031	\$	9,788.37
EFT161723	29/09/2022 ALLIANCE DISTRIBUTION SERVICES	Stock Items - Forts Store	\$	97.46
EFT161742	29/09/2022 AMANDA CRUSE	Mayoral and Councillor Fee	\$	3,001.67
EFT161591	23/09/2022 AMPOL AUSTRALIA PETROLEUM PTY LTD	Bulk Diesel Delivery	\$	32,490.19
EFT162023	13/10/2022 AMPOL AUSTRALIA PETROLEUM PTY LTD	Bulk Diesel Delivery	\$	27,723.95
EFT161849	06/10/2022 AMPOL LIMITED	Ampol Fuel Cards	\$	7,297.14
EFT161967	06/10/2022 AMY G ULLRICH	Stock Items - Visitors Centre	\$	170.00
EFT161575	23/09/2022 ANDREW HALSALL PHOTOGRAPHY	Stock Items - Visitors Centre	\$	170.00
EFT162049	13/10/2022 ANGELA EDWARDS	Cleaning Services Q21020	\$	1,642.00
EFT161577	23/09/2022 ANNETTE DAVIS	Artistic Services	\$	500.00
EFT161755	29/09/2022 ARTISTRALIA	Copyright Fee	\$	385.00
EFT161695	23/09/2022 ASHLEY VARDEN	Artistic Services	\$	500.00
EFT161578	23/09/2022 ATC WORK SMART	Casual Labour / Apprentices	\$	1,100.98
EFT161724	29/09/2022 ATC WORK SMART	Casual Labour / Apprentices	\$	503.05
EFT161831	06/10/2022 ATC WORK SMART	Casual Labour / Apprentices	\$	234.96
EFT162000	13/10/2022 ATC WORK SMART	Casual Labour / Apprentices	\$	10,374.31
EFT161832	06/10/2022 AUSQ TRAINING	Staff Training	φ \$	766.00

EFT	DATE NAME	DESCRIPTION		AMOUNT		
EFT161801	29/09/2022 AUSSIE BROADBAND LIMITED	Internet Services	\$	328.00		
EFT162001	13/10/2022 AUSTRALIA POST	Postage Charges	\$	21,720.84		
EFT161574	23/09/2022 AUSTRALIAN LIBRARY AND INFORMATION ASSOCIATION LTD	Membership Fee	\$	360.00		
EFT161580	23/09/2022 AUSTRALIAN SERVICES UNION WA BRANCH	Payroll Deductions	\$	1,647.50		
EFT162003	13/10/2022 AUSTRALIAN SERVICES UNION WA BRANCH	Payroll Deductions	\$	1,647.50		
EFT161579	23/09/2022 AUSTRALIAN TAXATION OFFICE	Payroll Deductions	\$	196,267.00		
EFT162002	13/10/2022 AUSTRALIAN TAXATION OFFICE	Payroll Deductions	\$	205,653.00		
EFT161875	06/10/2022 AUSTRALIAN TRAINING MANAGEMENT PTY LTD	Training Services	\$	1,625.00		
EFT162004	13/10/2022 AUSTRALIA'S SOUTH WEST INCORPORATED	Advertising	\$	1,002.24		
EFT161605	23/09/2022 AWESOME ABORIGINAL CONSULTANCY	Artistic Services	\$	1,750.00		
EFT161944	06/10/2022 B & D ROBINSON	Rates Refund	\$	817.10		
EFT162082	13/10/2022 B LLOYD	Rates Refund	\$	1,916.27		
EFT161666	23/09/2022 B SCHMIDT	Rates Refund	\$	1,384.46		
EFT161581	23/09/2022 BADGEMATE	Badge Printing	\$	51.49		
EFT161582	23/09/2022 BARRETTS MINI EARTHMOVING & CHIPPING	Vegetation Management Services C21005(B)	\$	1,237.50		
EFT161833	06/10/2022 BARRETTS MINI EARTHMOVING & CHIPPING	Vegetation Management Services C21005(B)	\$	3,600.00		
EFT162005	13/10/2022 BARRETTS MINI EARTHMOVING & CHIPPING	Vegetation Management Services C21005(B)	\$	1,496.00		
EFT162006	13/10/2022 BARRICADES MEDIA PTY LTD	Advertising	ŝ	1,000.00		
EFT161583	23/09/2022 BATTERY WORLD	Battery	ŝ	390.00		
EFT161584	23/09/2022 BELL ART AUSTRALIA	Stock Items - Visitors Centre	\$	1,118.09		
EFT161726	29/09/2022 BENNETTS BATTERIES	Plant Parts and Repairs	Ŝ	1,029.60		
EFT162008	13/10/2022 BENNETTS BATTERIES	Plant Parts and Repairs	\$	1,729.20		
EFT161767	29/09/2022 BEST ELECTRICAL ALBANY PTY LTD	Electrical Supplies / Services	\$	621.60		
EFT162011	13/10/2022 BLACK AND WHITE CONCRETING	Concreting Services C20015(B)	Ŝ	86,735.00		
EFT161838	06/10/2022 BLOOMIN FLOWERS SPENCER PARK	Flowers	ŝ	230.00		
EFT161729	29/09/2022 BLUE SKY RENEWABLES PTY LTD	Thermal Energy Supply P17026 / Tree Supply and Planting	\$	6,017.00		
EFT162017	13/10/2022 BLUE SKY RENEWABLES PTY LTD	Thermal Energy Supply P17026 / Tree Supply and Planting	\$	35,601.63		
EFT162013	13/10/2022 BOC GASES AUSTRALIA LIMITED	Gas Supply Charges / Container Service	\$	105.89		
EFT162014	13/10/2022 BOOKEASY AUSTRALIA PTY LTD	Bookeasy Booking Fees	ŝ	923.46		
EFT161586	23/09/2022 BP BIRD PLUMBING & GAS PTY LTD	Plant Maintenance Services	\$	119.00		
EFT161933	06/10/2022 BRAYDEN JOHN PARKER	Garden Maintenance	\$	217.50		
EFT161587	23/09/2022 BROOKS HIRE SERVICE PTY LTD	Plant and Equipment Hire PSP009	\$	727.81		
EFT162016	13/10/2022 BROOKS HIRE SERVICE PTY LTD	Plant and Equipment Hire PSP009	ŝ	4,142.63		
EFT162085	13/10/2022 BUCHER MUNICIPAL PTY LTD	Plant Maintenance Supplies	\$	690.59		
EFT161845	06/10/2022 BULLSEYE PLUMBING & GAS	Drainage Maintenance Services Q21038	\$	2,325.00		
EFT161589	23/09/2022 BUNNINGS GROUP LIMITED	Hardware Supplies / Tools	\$	606.38		
EFT161730	29/09/2022 BUNNINGS GROUP LIMITED	Hardware Supplies / Tools	\$	108.66		
EFT161846	06/10/2022 BUNNINGS GROUP LIMITED	Hardware Supplies / Tools	ŝ	825.51		
EFT162019	13/10/2022 BUNNINGS GROUP LIMITED	Hardware Supplies / Tools	\$	1,061.11		
EFT161590	23/09/2022 BUSY BLUE BUS	Rezdy Tour Sales	\$	249.90		
	06/10/2022 BUSY BLUE BUS	Rezdy Tour Sales	\$	274.55		
EFT161847						

EFT	DATE NAME DESCRIPTION		AMOUNT	
EFT162021	13/10/2022 C & C MACHINERY CENTRE	Plant Parts and Repairs	\$ 76.95	
EFT161866	06/10/2022 C DAYTON	Staff Reimbursement	\$ 185.43	
EFT162055	13/10/2022 C FASOLO	Staff Reimbursement	\$ 244.40	
EFT162030	13/10/2022 C JONES	Staff Reimbursement	\$ 159.00	
EFT161644	23/09/2022 C MAY	Refund	\$ 10.50	
EFT162022	13/10/2022 CABCHARGE PAYMENTS PTY LTD	Cab Charges	\$ 252.01	
EFT161856	06/10/2022 CAKES N BLOOMS	Professional Services	\$ 35.00	
EFT161592	23/09/2022 CAMLYN SPRINGS	Water Dispenser Supplies	\$ 150.00	
EFT161850	06/10/2022 CAMTRANS ALBANY PTY LTD	Delivery / Hire Services	\$ 130.00	
EFT161860	06/10/2022 CAROLINE SMITH	Mentoring Fee	\$ 1,750.00	
EFT162025	13/10/2022 ALBANY SKIPS AND WASTE SERVICES	Skip Bin Hire	\$ 317.50	
EFT161595	23/09/2022 CENTENNIAL STADIUM INC	Event Services / Catering / Refund	\$ 1,450.00	
EFT162027	13/10/2022 CENTENNIAL STADIUM INC	Event Services / Catering / Refund	\$ 399.00	
EFT161594	23/09/2022 CENTIGRADE SERVICES PTY LTD	Maintenance Services C18014 / C21008	\$ 285.37	
EFT161732	29/09/2022 CENTIGRADE SERVICES PTY LTD	Maintenance Services C18014 / C21008	\$ 507.49	
EFT161852	06/10/2022 CENTIGRADE SERVICES PTY LTD	Maintenance Services C18014 / C21008	\$ 5,012.59	
EFT162026	13/10/2022 CENTIGRADE SERVICES PTY LTD	Maintenance Services C18014 / C21008	\$ 17,144.85	
EFT161867	06/10/2022 CGS QUALITY CLEANING	Cleaning Services C14036 / C20008	\$ 35,981.46	
EFT162040	13/10/2022 CGS QUALITY CLEANING	Cleaning Services C14036 / C20008	\$ 64,597.76	
EFT161733	29/09/2022 CHERRY BOOTS ALBANY	Stock Items - Forts Store	\$ 131.00	
EFT161596	23/09/2022 CHILD SUPPORT AGENCY	Payroll Deductions	\$ 668.09	
EFT162028	13/10/2022 CHILD SUPPORT AGENCY	Payroll Deductions	\$ 668.09	
EFT161597	23/09/2022 CHRIS O'KEEFE CONSTRUCTION COST CONSULTANT	Design Services	\$ 1,650.00	
EFT161853	06/10/2022 CHRIS O'KEEFE CONSTRUCTION COST CONSULTANT	Design Services	\$ 825.00	
EFT161790	29/09/2022 CHRIS THOMSON	Mayoral and Councillor Fee	\$ 3,001.67	
EFT162029	13/10/2022 CHRISTOPHER BURNELL	Construction Services Q22039	\$ 63,485.00	
EFT161598	23/09/2022 CIVICA PTY LTD	Software Development Services	\$ 440.00	
EFT161854	06/10/2022 CLARK TYRES	Tyre Supply / Maintenance Q21002	\$ 1,205.00	
EFT161599	23/09/2022 CLAYCORE PTY LTD	Rates Refund	\$ 1,289.86	
EFT161600	23/09/2022 CLEANAWAY PTY LIMITED	Waste Disposal Services P14021 / P20020	\$ 18,986.56	
EFT161734	29/09/2022 CLEANAWAY PTY LIMITED	Waste Disposal Services P14021 / P20020	\$ 371,215.14	
EFT161601	23/09/2022 CLOUD PAYMENT GROUP	Collection Fees	\$ 198.00	
EFT162032	13/10/2022 CMM TECHNOLOGY	Health Equipment Maintenance	\$ 938.30	
EFT162033	13/10/2022 COASTLINE GARAGE DOORS AND GATES	Building Maintenance Services	\$ 2,412.30	
EFT161735	29/09/2022 COLAB CONSTRUCTION PTY LTD	Construction Services	\$ 4,565.89	
EFT161857	06/10/2022 COLES SUPERMARKETS AUSTRALIA PTY LTD	Groceries	\$ 167.36	
EFT162034	13/10/2022 COLES SUPERMARKETS AUSTRALIA PTY LTD	Groceries	\$ 116.93	
EFT161602	23/09/2022 COMMON GROUND TRAILS PTY LTD	Construction Services - Albany Mounts Link	\$ 18,370.00	
EFT161736	29/09/2022 COMMON GROUND TRAILS PTY LTD	Retention Claim - C20014	\$ 16,196.28	
EFT161588	23/09/2022 CONSTRUCTION TRAINING FUND	BCITF Levy	\$ 4,099.50	
EFT162018	13/10/2022 CONSTRUCTION TRAINING FUND	BCITF Levy	\$ 7,506.06	
EFT161621	23/09/2022 CORPORATE FIRST AID AUSTRALIA	First Aid Course	\$ 140.00	

EFT	DATE NAME	DESCRIPTION		AMOUNT
EFT161603	23/09/2022 CREATIONS HOMES PTY LTD	Building Maintenance Services C21015	\$	9,571.67
EFT161740	29/09/2022 CREATIONS HOMES PTY LTD	Building Maintenance Services C21015	\$	16,278.93
EFT161859	06/10/2022 CREATIONS HOMES PTY LTD	Building Maintenance Services C21015	\$	6,099.23
EFT161741	29/09/2022 CRISTY BURNE	Professional Services	\$	2,130.00
EFT161863	06/10/2022 CULTURE COUNTS AUSTRALIA PTY LTD	Subscription Renewal	\$	1,650.00
EFT162097	13/10/2022 CYNTHIA TRACEY ORR	Stock Items - Box Office	\$	99.22
EFT162037	13/10/2022 D & K ENGINEERING	Plant Parts and Repairs	\$	1,266.10
EFT161981	13/10/2022 D ADELINE	Staff Reimbursement	\$	87.00
EFT161835	06/10/2022 D BEGLEY	Staff Reimbursement	\$	50.25
EFT161839	06/10/2022 D BLYTH	Rates Refund	\$	2,029.42
EFT162053	13/10/2022 D EVERETT	Refund	\$	5,127.88
EFT162039	13/10/2022 D KINNEAR	Staff Reimbursement	\$	319.00
EFT161669	23/09/2022 D SEVIER	Staff Reimbursement	\$	150.00
EFT161606	23/09/2022 DAVRIC AUSTRALIA	Stock Items - Forts Store	\$	1,383.91
EFT161739	29/09/2022 DELMA BAESJOU	Mayoral and Councillor Fee	\$	3,001.67
EFT162041	13/10/2022 DELTAWEST HOLDINGS PTY LTD	Staff Training	\$	1,250.00
EFT161798	29/09/2022 DENNIS WELLINGTON	Mayoral Allowance & Attendance	\$	12,020.93
EFT161744	29/09/2022 DEPARTMENT OF BIODIVERSITY CONSERVATION AND	National Park Passes	\$	6,074.82
EFT161844	06/10/2022 DEPARTMENT OF MINES, INDUSTRY REGULATION AND SAFETY		\$	16,936.49
EFT161869	06/10/2022 DEPARTMENT OF PLANNING, LANDS AND HERITAGE	Deed of Easement	\$	1,494.60
EFT162043	13/10/2022 DEPARTMENT OF TRANSPORT	Disclosure of Information Fees	\$	98.40
EFT162156	13/10/2022 DIANA FORREST WOODBURY	Stock Items - Visitors Centre	\$	160.00
EFT162045	13/10/2022 DIRECT AUTOMATION PTY LTD	IT Supplies	\$	167.20
EFT161609	23/09/2022 DISCOVERY BAY TOURISM PRECINCT LTD	Pass Sales	\$	5,798.00
EFT162046	13/10/2022 DISCOVERY BAY TOURISM PRECINCT LTD	Pass Sales	\$	4,865.00
EFT161610	23/09/2022 DJL ELECTRICAL CONTRACTING	Testing and Tagging Services Q21057	\$	1,498.75
EFT161746	29/09/2022 DJL ELECTRICAL CONTRACTING	Testing and Tagging Services Q21057	\$	8,114.59
EFT161871	06/10/2022 DJL ELECTRICAL CONTRACTING	Testing and Tagging Services Q21057	\$	4,396.04
EFT162047	13/10/2022 DJL ELECTRICAL CONTRACTING	Testing and Tagging Services Q21057	\$	729.74
EFT161872	06/10/2022 DLA PIPER AUSTRALIA	Legal Services - SAT	\$	11,644.05
EFT161873	06/10/2022 DOMINO'S PIZZA	Catering	\$	212.53
EFT161861	06/10/2022 DOWNER EDI WORKS PTY LTD	Road Maintenance Materials	\$	2,111.35
EFT161874	06/10/2022 DYLANS ON THE TERRACE	Catering	\$	621.60
EFT162143	13/10/2022 E VORSTER	Rates Refund	\$	1,318.00
EFT161612	23/09/2022 EASI PACKAGING PTY LTD	Payroll Deductions	\$	9,890.95
EFT162048	13/10/2022 EASI PACKAGING PTY LTD	Payroll Deductions	\$	10,567.00
EFT161690	23/09/2022 ELEMENT ADVISORY PTY LTD	Community Engagement Consultant Q21065	\$	36,104.89
EFT161876	06/10/2022 ELITE STEEL FABRICATION	Fabrication Services	\$	1,155.00
EFT162051	13/10/2022 ENVIROCLEAN VICTORIA	Parts Washer Hire	φ \$	140.00
EFT161747	29/09/2022 E-STRALIAN PTY LTD	E-Bike Lease	φ \$	371.26
EFT162052	13/10/2022 E-STRALIAN PTY LTD	E-Bike Lease	\$ \$	371.20
_1 1102002	23/09/2022 EVE YOUNG	Stock Items - Box Office	φ \$	32.68

EFT	DATE NAME	DESCRIPTION	AMOUNT	
EET404077				0.474.00
EFT161877	06/10/2022 EVERTRANS	Vehicle Parts Q21036	\$	6,171.00
EFT161865	06/10/2022 F & C DANIELE	Rates Refund	\$	928.93
EFT161843	06/10/2022 F BROGMUS	Rates Refund	\$	1,283.20
EFT161611	23/09/2022 F DOUGLAS	Refund	\$	2,687.00
EFT161614	23/09/2022 FIRE & SAFETY WA	Fire Safety Equipment	\$	5,005.00
EFT161891	06/10/2022 FIRST NATIONAL REAL ESTATE	Rental Charges	\$	400.00
EFT161615	23/09/2022 FLIPS ELECTRICS	Electrical Supplies / Services Q22048	\$	1,133.00
EFT161879	06/10/2022 FLIPS ELECTRICS	Electrical Supplies / Services Q22048	\$	3,080.00
EFT162057	13/10/2022 FLIPS ELECTRICS	Electrical Supplies / Services Q22048	\$	544.50
EFT161616	23/09/2022 FOOD SAFETY PLUS PTY LTD	Auditing Services	\$	605.00
EFT161617	23/09/2022 FOXTEL MANAGEMENT PTY LTD	Foxtel	\$	880.00
EFT162058	13/10/2022 FRANGIPANI FLORAL STUDIO	Floral Wreath	\$	85.00
EFT162059	13/10/2022 FRONTLINE FIRE & RESCUE EQUIPMENT	Fire Safety Supplies	\$	460.76
EFT161670	23/09/2022 G & L SHEETMETAL	Building Maintenance Materials	\$	473.10
EFT162118	13/10/2022 G & L SHEETMETAL	Building Maintenance Materials	\$	115.80
EFT161608	23/09/2022 G AND M DETERGENTS AND HYGIENE SERVICES ALBAN	VY Cleaning / Hygiene Supplies Q22034	\$	810.52
EFT161745	29/09/2022 G AND M DETERGENTS AND HYGIENE SERVICES ALBAM	VY Cleaning / Hygiene Supplies Q22034	\$	1,012.26
EFT161870	06/10/2022 G AND M DETERGENTS AND HYGIENE SERVICES ALBAM	VY Cleaning / Hygiene Supplies Q22034	\$	61.31
EFT162044	13/10/2022 G AND M DETERGENTS AND HYGIENE SERVICES ALBAN	VY Cleaning / Hygiene Supplies Q22034	\$	1,166.97
EFT161889	06/10/2022 GHD PTY LTD	Design Services C22004 / Rehabilitation Services	\$	8,753.53
EFT162066	13/10/2022 GHD PTY LTD	Design Services C22004 / Rehabilitation Services	\$	85,403.54
EFT161748	29/09/2022 GLOBAL INTEGRATED SOLUTIONS LIMITED	Car Parking Subscription / Credit Card Charges	\$	255.35
EFT161880	06/10/2022 GLOBAL INTEGRATED SOLUTIONS LIMITED	Car Parking Subscription / Credit Card Charges	\$	24.75
EFT161618	23/09/2022 GLOBAL MARINE ENCLOSURES PTY LTD	Maintenance Fees C20011	\$	6,420.00
EFT161620	23/09/2022 GRANDE FOOD SERVICE PTY LTD	Refreshments	\$	394.50
EFT161887	06/10/2022 GREAT SOUTHERN EQUIPMENT	Annual Service and Inspection	\$	136.40
EFT161888	06/10/2022 GREAT SOUTHERN HEAVY DIESEL	Heavy Plant and Vehicle Servicing	\$	12,713.25
EFT161625	23/09/2022 GREAT SOUTHERN LIQUID WASTE	Liquid Waste Disposal / Servicing Q22009	\$	198.00
EFT161886	06/10/2022 GREAT SOUTHERN LIQUID WASTE	Liquid Waste Disposal / Servicing Q22009	\$	396.00
EFT162065	13/10/2022 GREAT SOUTHERN LIQUID WASTE	Liquid Waste Disposal / Servicing Q22009	\$	1,450.00
EFT161750	29/09/2022 GREAT SOUTHERN PEST & WEED CONTROL	Pest Maintenance Services Q21021	\$	141.50
EFT161883	06/10/2022 GREAT SOUTHERN PEST & WEED CONTROL	Pest Maintenance Services Q21021	Ψ \$	3,256.00
EFT162062	13/10/2022 GREAT SOUTHERN PEST & WEED CONTROL	Pest Maintenance Services Q21021	\$ \$	135.00
EFT161623	23/09/2022 GREAT SOUTHERN SAND AND LANDSCAPING SUPPLIES		ч \$	7,375.00
EFT161623	23/09/2022 GREAT SOUTHERN SAND AND LANDSCAPING SOFFLIES	Hygiene / Cleaning Supplies / Uniforms / PPE Q22022	э \$	3,471.87
EFT161751	29/09/2022 GREAT SOUTHERN SUPPLIES	Hygiene / Cleaning Supplies / Uniforms / PPE Q22022 Hygiene / Cleaning Supplies / Uniforms / PPE Q22022	э \$	1,251.10
EFT161885			э \$	2,031.62
EFT161885 EFT162064	06/10/2022 GREAT SOUTHERN SUPPLIES	Hygiene / Cleaning Supplies / Uniforms / PPE Q22022	ծ \$	2,031.62
	13/10/2022 GREAT SOUTHERN SUPPLIES	Hygiene / Cleaning Supplies / Uniforms / PPE Q22022		,
EFT161626	23/09/2022 GREEN MAN MEDIA PRODUCTIONS	Advertising	\$	1,155.00
EFT162063	13/10/2022 GREEN RANGE COUNTRY CLUB INC	Catering	\$	675.00
EFT161749	29/09/2022 GREEN SKILLS INCORPORATED	Vegetation Management Services C22010(A)	\$	7,949.95
EFT161882	06/10/2022 GREEN SKILLS INCORPORATED	Vegetation Management Services C22010(A)	\$	3,103.55

EFT	DATE	NAME	DESCRIPTION		AMOUNT
EFT161681	23/09/2022	2 GREGORY BRIAN STOCKS	Mayoral and Councillor Fee / Councillor Quarterly Mileage Claim	\$	649.67
EFT161782	29/09/2022	2 GREGORY BRIAN STOCKS	Mayoral and Councillor Fee / Councillor Quarterly Mileage Claim	\$	3,001.67
EFT161855	06/10/2022	2 GULL ROCK CONSTRUCTIONS	Construction Services	\$	3,162.50
EFT161897	06/10/2022	2 H+H ARCHITECTS	Architectural Services Q22018	\$	15,505.50
EFT161660	23/09/2022	2 HANSON CONSTRUCTION MATERIALS PTY LTD	Concrete Supplies / Products C22007 / Road Maintenance Materials C20003(C)	\$	1,524.04
EFT161771	29/09/2022	2 HANSON CONSTRUCTION MATERIALS PTY LTD	Concrete Supplies / Products C22007 / Road Maintenance Materials C20003(C)	\$	274.60
EFT162104	13/10/2022	2 HANSON CONSTRUCTION MATERIALS PTY LTD	Concrete Supplies / Products C22007 / Road Maintenance Materials C20003(C)	\$	4,092.77
EFT161628	23/09/2022	2 HAVOC BUILDERS PTY LTD	Construction Services C21014	\$	8,098.86
EFT161892	06/10/2022	2 HAVOC BUILDERS PTY LTD	Construction Services C21014	\$	798.16
EFT162067	13/10/2022	2 HAVOC BUILDERS PTY LTD	Construction Services C21014	\$	6,315.47
EFT161893	06/10/2022	2 HELEN MUNT	Heritage Advisory Services Q12023	\$	13,158.75
EFT161629	23/09/2022	2 HERSEYS SAFETY PTY LTD	Surveying Supplies	\$	257.95
EFT161632	23/09/2022	2 HHG LEGAL GROUP	Legal Fees	\$	1,066.53
EFT161752	29/09/2022	2 HHG LEGAL GROUP	Legal Fees	\$	103.40
EFT161898	06/10/2022	2 HHG LEGAL GROUP	Legal Fees	\$	3,153.70
EFT162069	13/10/2022	2 HHG LEGAL GROUP	Legal Fees	\$	5,438.40
EFT161894	06/10/2022	2 HIGHWAY WRECKERS	Towing Services	\$	220.00
EFT161630	23/09/2022	2 HOBBS PAINTING AND DECORATING	Paint and Painting Supplies/Services Q22023	\$	1,104.40
EFT161862	06/10/2022	2 HOLCIM PTY LTD	Concreting Supplies	\$	1,703.68
EFT162036	13/10/2022	2 HOLCIM PTY LTD	Concreting Supplies	\$	1,048.96
EFT162070	13/10/2022		Corporate Membership Fees 22/23	\$	2,420.00
EFT161633		2 ICKY FINKS WAREHOUSE SALES	Event Supplies	\$	35.68
EFT161899		2 ICON SPORTS PERTH	Uniforms / PPE	\$	198.00
EFT161634		2 ICS GROUP AUTO ELECTRICAL & AIR CONDITIONING PTY LTD	Vehicle Maintenance / Parts	\$	885.50
EFT162071		2 IMAGING AUSTRALIA & NZ	Subscription Renewal	\$	1,016.21
EFT161900		2 INSTANT RACKING	Stainless Steel Castors	\$	536.00
EFT162103		2 INTERNATIONAL QUADRATICS PTY LTD	Pool Cleaning Supplies	\$	787.41
EFT161901		2 IPAR REHABILITATION PTY LTD	Medical Services	\$	1,315.60
EFT161902		2 ISENTIA PTY LTD	Media Service Fee	\$	935.00
EFT161753		2 ISUBSCRIBE	Magazine Subscriptions - Library	\$	4,053.20
EFT161754		2 ITR PACIFIC PTY LTD	Vehicle Maintenance / Parts	\$	909.73
EFT161635		2 IVENTURE WA PTY LTD	ASC Pass Sales	\$	173.60
EFT162073		2 IVENTURE WA PTY LTD	ASC Pass Sales	\$	472.49
EFT161930	06/10/2022		Pool Chemicals	\$	3,439.05
EFT161834		2 J & PM BARBOUR	Stock Items - Visitors Centre	\$	373.65
EFT161593		2 J & S CASTLEHOW ELECTRICAL SERVICES	Electrical Services / Supplies C18019 / C21004	\$	13,738.12
EFT161731		2 J & S CASTLEHOW ELECTRICAL SERVICES	Electrical Services / Supplies C18019 / C21004	\$	15,623.43
EFT161851		2 J & S CASTLEHOW ELECTRICAL SERVICES	Electrical Services / Supplies C18019 / C21004	\$	13,661.36
EFT162024		2 J & S CASTLEHOW ELECTRICAL SERVICES	Electrical Services / Supplies C18019 / C21004	\$	5,912.52
EFT162076		2 J KIDDLE	Staff Reimbursement	\$	30.50
EFT161969	06/10/2022		Staff Reimbursement	\$	60.00
EFT161837	06/10/2022	2 J. BLACKWOOD & SON PTY LTD	Industrial / Safety Supplies PSP008	\$	23,803.70

EFT	DATE NAME	NAME DESCRIPTION		AMOUNT	
EFT161903	06/10/2022 JCA CONTRACTING SERVICES	Plant and Equipment Hire C22008(F)	\$	10,164.00	
EFT161585	23/09/2022 JHODI MAY BENNETT	Stock Items - Box Office	\$	76.35	
EFT162009	13/10/2022 JHODI MAY BENNETT	Stock Items - Box Office	\$	25.45	
EFT161756	29/09/2022 JOHN KINNEAR AND ASSOCIATES	Survey Services Q22010(C)	\$	3,355.00	
EFT161776	29/09/2022 JOHN SHANHUN	Mayoral and Councillors Fee	\$	3,001.67	
EFT161707	23/09/2022 JON WOOLF	Animal Collection Services Q21028	\$	250.00	
EFT161807	29/09/2022 JON WOOLF	Animal Collection Services Q21028	\$	250.00	
EFT161974	06/10/2022 JON WOOLF	Animal Collection Services Q21028	\$	250.00	
EFT162145	13/10/2022 JULIA WARREN	Stock Items - Box Office	\$	218.25	
EFT162075	13/10/2022 K CRABBE	Refund	\$	27.64	
EFT161701	23/09/2022 K WEE	Reusable Nappy Incentive	\$	70.83	
EFT161904	06/10/2022 KALGAN QUEEN SCENIC CRUISES	Ticket Bookings - Vistors Centre	\$	1,615.00	
EFT162074	13/10/2022 KEEP ALBANY BEAUTIFUL COMMITTEE	Donation	\$	300.00	
EFT161906	06/10/2022 KINJARLING MARSUPIAL RESCUE INC	Workshop Facilitation	\$	1,000.00	
EFT161905	06/10/2022 KINSHIP CLEANING CO	Cleaning Services	\$	374.00	
EFT161637	23/09/2022 KLB SYSTEMS	IT Equipment C17024(A)	\$	8,442.50	
EFT161907	06/10/2022 KLB SYSTEMS	IT Equipment C17024(A)	\$	4,070.00	
EFT161638	23/09/2022 KMART ALBANY	Kitchen / Day Care / Event Supplies	\$	121.00	
EFT161908	06/10/2022 KMART ALBANY	Kitchen / Day Care / Event Supplies	\$	56.00	
EFT162077	13/10/2022 KMART ALBANY	Kitchen / Day Care / Event Supplies	\$	9.00	
EFT161909	06/10/2022 KOJONUP CARAVAN PARK	Accommodation	\$	285.00	
EFT161925	06/10/2022 KOMATSU AUSTRALIA PTY LTD	Plant Parts and Repairs	\$	1,525.15	
EFT162078	13/10/2022 LAFITTE CLOTHING PTY LTD	Stock Items - Visitors Centre	\$	814.22	
EFT161868	06/10/2022 LANDGATE	Valuations / Title Searches	\$	197.40	
EFT162042	13/10/2022 LANDGATE	Valuations / Title Searches	\$	2,864.67	
EFT161639	23/09/2022 LEADING EDGE HI-FI ALBANY	Vehicle Parts / Services	\$	159.95	
EFT161757	29/09/2022 LEADING EDGE HI-FI ALBANY	Vehicle Parts / Services	\$	597.00	
EFT161910	06/10/2022 LEADING EDGE HI-FI ALBANY	Vehicle Parts / Services	\$	1,385.00	
EFT161758	29/09/2022 LEARNING HORIZONS	Performance Management Facilitation and Support - CEO Review	\$	9,350.00	
EFT161911	06/10/2022 LET'S PARTY HIRE	Catering	\$	135.00	
EFT161640	23/09/2022 LGC TRAFFIC MANAGEMENT	Traffic Control C21002(B)	\$	18,734.70	
EFT161759	29/09/2022 LGC TRAFFIC MANAGEMENT	Traffic Control C21002(B)	\$	18,929.94	
EFT161912	06/10/2022 LGC TRAFFIC MANAGEMENT	Traffic Control C21002(B)	\$	18,349.12	
EFT161920	06/10/2022 LGISWA	Insurance Adjustment - Workers Compensation	\$	47,055.26	
EFT162084	13/10/2022 LIBERTY OYSTER HARBOUR	Refreshments - Bushfire Safety Awareness Course	\$	2,117.60	
EFT161913	6/10/2022 LIMESCAPE CREATIONS	Construction Services	\$	2,500.00	
EFT162054	13/10/2022 LINLEY RAE EWEN	Stock Items - Box Office	\$	106.93	
EFT161641	23/09/2022 LOCAL GOVERNMENT PROFESSIONALS AUSTRALIA WA	Event Registration Fees	\$	975.00	
EFT161914	06/10/2022 LOCAL GOVERNMENT PROFESSIONALS AUSTRALIA WA	Event Registration Fees	φ \$	750.00	
EFT161915	06/10/2022 LOCHNESS LANDSCAPE SERVICES	Landscape Maintenance Services C22009	Ф <u>\$</u>	2,640.00	
EFT162083	13/10/2022 LOCHNESS LANDSCAPE SERVICES	Landscape Maintenance Services C22009	Ф \$	15,550.00	
			Ψ	10,000.00	

EFT	DATE NAME	DESCRIPTION		AMOUNT	
EFT161642	23/09/2022 M AND B SALES PTY LTD	Hardware Supplies / Tools	\$	578.18	
EFT161921	06/10/2022 M MURRAY	Staff Reimbursement	\$	7.60	
EFT161738	29/09/2022 MALCOLM TRAILL	Mayoral and Councillor Fee	\$	3,001.67	
EFT162088	13/10/2022 MARKETFORCE LIMITED	Advertising	\$	1,301.81	
EFT161643	23/09/2022 MARSHALL BATTERIES ALBANY	Battery Purchases	\$	70.00	
EFT161761	29/09/2022 MARSHALL MOWERS	Hardware Supplies / Tools	\$	197.10	
EFT162031	13/10/2022 MARY ELLEN CLIFF	Stock Items - Box Office	\$	54.45	
EFT161727	29/09/2022 MATT BENSON-LIDHOLM JP	Mayoral and Councillor Fee	\$	3,001.67	
EFT161917	06/10/2022 MAX GROSZEWSKI	Artistic Services	\$	2,000.00	
EFT161645	23/09/2022 MCB CONSTRUCTION PTY LTD	Construction Services / Hardware Supplies / Tools	\$	728.53	
EFT161762	29/09/2022 MCB CONSTRUCTION PTY LTD	Construction Services / Hardware Supplies / Tools	\$	49,870.40	
EFT162089	13/10/2022 MCB CONSTRUCTION PTY LTD	Construction Services - Middleton Beach Shelters	\$	83,569.20	
EFT161763	29/09/2022 MCG ARCHITECTS PTY LTD	Architectural Services	\$	11,374.34	
EFT161607	23/09/2022 MELISSA DAW	Stock Items - Box Office	\$	20.00	
EFT162038	13/10/2022 MELISSA DAW	Stock Items - Box Office	\$	280.00	
EFT161647	23/09/2022 METROLL ALBANY	Building Maintenance Materials	\$	685.57	
EFT162091	13/10/2022 METROLL ALBANY	Building Maintenance Materials	\$	170.05	
EFT161842	06/10/2022 MILITARY SHOP	Stock Items - Forts Store	\$	5,902.51	
EFT162015	13/10/2022 MILITARY SHOP	Stock Items - Forts Store	\$	3,923.09	
EFT161648	23/09/2022 MINNA ENGINEERING	Inspection Services	\$	1,452.00	
EFT161918	06/10/2022 MODERN TEACHING AIDS PTY LTD	Safety Supplies	\$	267.42	
EFT161649	23/09/2022 MOKOH DESIGN	Stock Items - Visitors Centre	\$	248.70	
EFT161766	29/09/2022 MOUNT LOCKYER PRIMARY SCHOOL	Sponsorship Payment	\$	55.00	
EFT162094	13/10/2022 MOVING EXPRESSIONS	Workshop Presentation	\$	400.00	
EFT161654	23/09/2022 MULE CREATIVE	Intellectual Property License	\$	1,237.50	
EFT161652	23/09/2022 MULTIPLE SCLEROSIS SOCIETY OF WA INC	Community Events Grant Funding	\$	3,300.00	
EFT162090	13/10/2022 N MCMILLAN	Refund	\$	30.00	
EFT161958	06/10/2022 NAKED BEAN COFFEE ROASTERS	Catering	\$	104.00	
EFT162061	13/10/2022 NICHOLAS JOHN GORMAN	Waste Disposal Services	\$	929.50	
EFT161923	06/10/2022 NLC PTY LTD	Novated Leases	\$	1,450.64	
EFT162096	13/10/2022 NOISE AND VIBRATION MEASUREMENT SYSTEMS PTY LTD	Calibration Services	\$	3,067.68	
EFT161926	06/10/2022 OCTAGON LIFTS PTY LTD	Quarterly Lift Maintenance	\$	4,950.00	
EFT161655	23/09/2022 OFFICEWORKS SUPERSTORES PTY LTD	Office Supplies / Stationery	\$	1,144.92	
EFT161656	23/09/2022 O'KEEFE'S PAINTS	Paint and Painting Supplies	\$	51.43	
EFT161927	06/10/2022 O'KEEFE'S PAINTS	Paint and Painting Supplies	\$	461.56	
EFT161928	06/10/2022 ONEMUSIC AUSTRALIA	Music License Renewal	\$	1,396.47	
EFT161717	29/09/2022 OPTEON	Valuation Services	\$	905.00	
EFT161818	06/10/2022 OPTEON	Valuation Services	\$	3,750.00	
EFT161929	06/10/2022 OPTIMA PRESS PTY LTD	Printing Services	\$	875.60	
EFT161931	06/10/2022 ORIGIN ENERGY	Gas Supply	\$	1,176.97	
EFT161841	06/10/2022 P BOCKMAN	Staff Reimbursement	\$	40.06	
EFT162102	13/10/2022 P BRADY	Refund	\$	130.90	

CITY OF ALBANY TRUST, CHEQUES AND ELECTRONIC FUND TRANSFER PAYMENTS FOR THE PERIOD ENDING 15 OCTOBER 2022

ELECTRONIC FUND TRANSFER PAYMENTS

EFT	DATE NAME	DESCRIPTION		AMOUNT
EFT161895	06/10/2022 P HIND	Rates Refund	\$	2,749.60
EFT161657	23/09/2022 PALMER CIVIL CONSTRUCTION	Plant and Equipment Hire C22008(G)	\$	2,428.20
EFT161932	06/10/2022 PALMER CIVIL CONSTRUCTION	Plant and Equipment Hire C22008(G)	\$	20,949.03
EFT161793	29/09/2022 THE TROPHY SHOP ALBANY	Engraving Services	\$	52.80
EFT161576	23/09/2022 PAPERBARK MERCHANTS	Books for Library / Prizes	\$	50.00
EFT161830	06/10/2022 PAPERBARK MERCHANTS	Books for Library / Prizes	\$	50.00
EFT161999	13/10/2022 PAPERBARK MERCHANTS	Books for Library / Prizes	\$	958.43
EFT162098	13/10/2022 PARAGON GAMES	Event Services	\$	625.00
EFT162099	13/10/2022 PATRICK O'NEIL DESIGN	Refund	\$	61.65
EFT161788	29/09/2022 PAUL TERRY	Mayoral and Councillor Fee	\$	3,001.67
EFT161658	23/09/2022 PAVELINE INTERNATIONAL PTY LTD	Plant Parts and Repairs	\$	706.97
EFT162107		Event Services	\$	300.00
EFT161770		Garden Services	\$	308.00
EFT161934		Garden Services	\$	55.00
EFT161935		Community Events Grant Funding	\$	2,500.00
EFT162100		Vegetation Management Supplies Q22007	\$	3,617.36
EFT161936		Office Amenities	\$	566.20
EFT162101		Office Amenities	\$	256.25
EFT162158		Legal Fees	\$	550.00
EFT161805		Catering Services	\$	250.00
EFT162157		Catering Services - iVenture Launch	\$	2,145.00
EFT161663		Garden and Property Maintenance	\$	397.10
EFT161812		Satellite Phone Charges	\$	643.00
EFT162105		Refund	\$	96.00
EFT161939		Photocopier Charges	\$	41.69
EFT161940		Fire Equipment Maintenance	\$	131.12
EFT162108		Fire Equipment Maintenance	\$	79.75
EFT162111		Printing Services	\$	73.70
EFT162110		Stock Items - Visitors Centre	\$	744.70
EFT162072		Freight Charges	\$	3,468.84
EFT161651		Stock Items - Visitors Centre	\$	466.14
EFT161765		Stock Items - Visitors Centre	\$ \$	1,579.49
EFT162092		Stock Items - Visitors Centre	\$	664.50
EFT161659		Compulsory Land Acquisition	\$	1,650.00
EFT162007		Staff Reimbursement	Υ \$	29.40
EFT162112		Stock Items - Visitors Centre	φ \$	236.50
EFT161662		EAP Services	э \$	363.00
EFT162113		EAP Services	φ \$	187.00
EFT161942		Plumbing Supplies	\$	8.42
EFT161942		Construction Services - Manypeaks Hall	\$	5,563.71
EFT161941 EFT162114		Stock Items - Forts Store	ъ \$	551.27
EFT162114 EFT161773		Light Globes	ን \$	97.28
EF1101//3	ZUJUUZZ NEAEL AUOTRALIA	LIGHT GIODES	Φ	91.28

DECODUDEION

EFT	DATE NAME	DESCRIPTION		AMOUNT
			<u>^</u>	10.055.50
EFT161664		Photocopier Charges	\$	10,855.58
EFT161943	06/10/2022 ROAD 'N' FIELD SPANNERS	Plant Parts and Repairs	\$	1,953.10
EFT161785	29/09/2022 ROBERT SUTTON	Mayoral and Councillor Fee	\$	3,001.67
EFT161774	29/09/2022 ROBO-TEK INTERNATIONAL	Plant Parts and Repairs	\$	175.57
EFT162115	13/10/2022 RUSS EARTHMOVING	Earthworks - CPSP	\$	3,685.00
EFT161671	23/09/2022 S LEFROY	Staff Reimbursement	\$	87.00
EFT162119	13/10/2022 S SANDISON	Staff Reimbursement	\$	87.00
EFT161945	06/10/2022 SALLY C AUSTRALIA	Stock Items - Forts Store	\$	420.00
EFT161777	29/09/2022 SANDIE SMITH	Mayoral and Councillor Fee	\$	4,918.25
EFT161775	29/09/2022 SCARVES AUSTRALIA	Stock Items - Forts Store	\$	4,427.50
EFT161667	23/09/2022 SCRIBE PUBLICATIONS PTY LTD	Stock Items - Forts Store	\$	719.85
EFT161631	23/09/2022 SD & AW HOWIE & SONS	Bus Hire	\$	264.00
EFT161946	06/10/2022 SECUREPAY PTY LTD	Gateway Payment Fees	\$	28.39
EFT161668	23/09/2022 SEEK LIMITED	Job Advertising	\$	539.00
EFT162117	13/10/2022 SEEK LIMITED	Job Advertising	\$	616.00
EFT161947	06/10/2022 SIGMA CHEMICALS	Pool Maintenance Supplies	\$	3,297.03
EFT161890	06/10/2022 SMITH CONSTRUCTIONS WA	Construction Services	\$	152,262.30
EFT161949	06/10/2022 SMITHS ALUMINIUM AND 4WD CENTRE	Vehicle Parts / Maintenance	\$	2,872.00
EFT161673	23/09/2022 SOIL SOLUTIONS PTY LTD	Vegetation Management Materials / Waste Disposal Services C20019	\$	6,673.30
EFT162120	13/10/2022 SOIL SOLUTIONS PTY LTD	Vegetation Management Materials / Waste Disposal Services C20019	\$	604.74
EFT161674	23/09/2022 SOLOMON MERCHANTS	Catering	\$	36.00
EFT161951	06/10/2022 SOUTH CITY PAVING	Brick Paving Services	\$	1,980.00
EFT161676	23/09/2022 SOUTH COAST CRANE HIRE	Plant and Equipment Hire Q21053	\$	1,419.00
EFT161952	06/10/2022 SOUTH COAST CRANE HIRE	Plant and Equipment Hire Q21053	\$	1,342.00
EFT162123	13/10/2022 SOUTH COAST CRANE HIRE	Plant and Equipment Hire Q21053	\$	770.00
EFT161622	23/09/2022 SOUTH REGIONAL TAFE	Staff Training	\$	27.80
EFT161675	23/09/2022 SOUTHCOAST SECURITY SERVICE	Security Services C19018	\$	264.00
EFT162122	13/10/2022 SOUTHCOAST SECURITY SERVICE	Security Services C19018	\$	1,079.89
EFT162125	13/10/2022 SOUTHERN APIARIES	Stock Items - Visitors Centre	\$	100.00
EFT161778	29/09/2022 SOUTHERN METROPOLITAN REGIONAL COUNCIL	Recycle Right Membership	\$	4,950.00
EFT161823	06/10/2022 SOUTHERN PORTS	Annual Lease Emu Point Licence	\$	11.00
EFT161884	06/10/2022 SOUTHERN SHARPENING SERVICES	Stock Items - Forts Store	\$	948.00
EFT162124	13/10/2022 SOUTHERN SITE HIRE	Event Hire	\$	5,456.00
EFT161950	06/10/2022 SOUTHERN TOOL AND FASTENER CO	Hardware Supplies / Tools	\$	439.00
EFT162121	13/10/2022 SOUTHERN TOOL AND FASTENER CO	Hardware Supplies / Tools	\$	5,068.30
EFT161677	23/09/2022 SPOTLIGHT PTY LTD	Craft Supplies / Office Amenities / Promotional Materials	\$	122.50
EFT161779	29/09/2022 SPOTLIGHT PTY LTD	Craft Supplies / Office Amenities / Promotional Materials	\$	484.60
EFT162126	13/10/2022 SPOTLIGHT PTY LTD	Craft Supplies / Office Amenities / Promotional Materials	Ψ \$	12.90
EFT161680	23/09/2022 ST JOHN AMBULANCE WESTERN AUSTRALIA LTD	First Aid Training	Ψ \$	1,057.00
EFT161781	29/09/2022 ST JOHN AMBULANCE WESTERN AUSTRALIA LTD	First Aid Training	Ψ \$	89.95
EFT161955	06/10/2022 ST JOHN AMBULANCE WESTERN AUSTRALIA LTD	First Aid Training	¢	280.00
EFT161955 EFT161953	06/10/2022 ST JOHN AMBULANCE WESTERN AUSTRALIA LTD 06/10/2022 STANTEC AUSTRALIA PTY LTD	Design / Construction Services Q21014	ֆ Տ	
ELI101923	00/10/2022 STANTED AUSTRALIA FIT LID	Design / Construction Services Q21014	Ф	78,199.92

EFT	DATE	NAME	DESCRIPTION	AMOUNT
EFT161678	23/09/2022	2 STAR SALES AND SERVICE	Hardware Supplies / Tools	\$ 436.00
EFT161679	23/09/2022	2 STATEWIDE BUILDING CERTIFICATION WA	Assessment and Certification Services	\$ 825.00
EFT161780	29/09/2022	2 STATEWIDE BUILDING CERTIFICATION WA	Assessment and Certification Services	\$ 836.00
EFT161650	23/09/2022	2 STEPHANIE ANNE WRIGHT MORRIGAN	EAP Services	\$ 484.00
EFT161919	06/10/2022	2 STEPHANIE ANNE WRIGHT MORRIGAN	EAP Services	\$ 242.00
EFT161954	06/10/2022	2 STEWART AND HEATON CLOTHING PTY LTD	Uniforms / Safety Equipment	\$ 939.87
EFT162127	13/10/2022	2 STEWART AND HEATON CLOTHING PTY LTD	Uniforms / Safety Equipment	\$ 313.29
EFT161783	29/09/2022	2 SUNNY INDUSTRIAL BRUSHWARE	Gutter Brooms	\$ 1,815.00
EFT161924	06/10/2022	2 SUPA IGA NORTH ROAD	Catering	\$ 61.59
EFT161683	23/09/2022	2 SUPERCHEAP AUTOS	Vehicle Maintenance / Parts	\$ 42.77
EFT161784	29/09/2022	2 SUPERCHEAP AUTOS	Vehicle Maintenance / Parts	\$ 233.95
EFT161636	23/09/2022	2 SUSAN KETTLE	Artistic Services	\$ 250.00
EFT161684	23/09/2022	2 SYNERGY	Electricity Charges	\$ 78,736.14
EFT161786	29/09/2022	2 SYNERGY	Electricity Charges	\$ 10,201.59
EFT161956	06/10/2022	2 SYNERGY	Electricity Charges	\$ 6,452.39
EFT162129	13/10/2022	2 SYNERGY	Electricity Charges	\$ 68,080.47
EFT161685	23/09/2022	2 T & C SUPPLIES PTY LTD	Hardware Supplies / Tools	\$ 1,433.75
EFT161787	29/09/2022	2 T & C SUPPLIES PTY LTD	Hardware Supplies / Tools	\$ 1,212.29
EFT161957	06/10/2022	2 T & C SUPPLIES PTY LTD	Hardware Supplies / Tools	\$ 1,220.70
EFT162130	13/10/2022	2 T & C SUPPLIES PTY LTD	Hardware Supplies / Tools	\$ 767.24
EFT161840	06/10/2022	2 T BOADLE	Rates Refund	\$ 1,271.00
EFT161693	23/09/2022	2 T MARGETTS	Refund	\$ 171.40
EFT161604	23/09/2022	2 TAHLI LINDA CROSBY	Stock Items - Box Office	\$ 20.00
EFT161764	29/09/2022	2 TANIA MEUZELAAR	Stock Items - Forts Store	\$ 625.00
EFT161686	23/09/2022	2 TEEDE & CO	Catering	\$ 1,222.00
EFT161555	23/09/2022	2 TELSTRA	Phone / Internet Charges	\$ 9,576.46
EFT161687	23/09/2022	2 THE 12 VOLT WORLD	Plant Parts and Repairs	\$ 2,390.00
EFT161959	06/10/2022	2 THE 12 VOLT WORLD	Plant Parts and Repairs	\$ 55.00
EFT162132	13/10/2022	2 THE 12 VOLT WORLD	Plant Parts and Repairs	\$ 300.00
EFT161653	23/09/2022	2 THE MUFFIN QUEEN	Catering	\$ 572.00
EFT162109	13/10/2022	2 THE PUBLIC LIBRARIES OF WESTERN AUSTRALIA	Membership Renewal	\$ 300.00
EFT161665	23/09/2022	2 THE ROYAL LIFE SAVING SOCIETY WA INC	Call Centre Services	\$ 558.47
EFT161960	06/10/2022	2 THE TOFFEE FACTORY	Stock Items - Forts Store	\$ 818.19
EFT161703	23/09/2022	2 THE WEST AUSTRALIAN NEWSPAPERS LIMITED	Advertising	\$ 655.22
EFT161789	29/09/2022	2 THINKWATER ALBANY	Retic Services / Supplies	\$ 4,118.03
EFT162133	13/10/2022	2 THINKWATER ALBANY	Retic Services / Supplies	\$ 2,019.50
EFT161728	29/09/2022	2 THOMAS BROUGH	Mayoral and Councillor Fee	\$ 3,001.67
EFT161613	23/09/2022	2 TIMBRE LIVE & STUDIO	Tech Support Services	\$ 965.00
EFT161878		2 TIMBRE LIVE & STUDIO	Tech Support Services	\$ 210.00
EFT162134		2 TJYLLYUNGOO LANCE CHADD	Artistic Services	\$ 1,650.00
EFT161688		2 TOLL TRANSPORT	Freight Charges	\$ 165.11
EFT161961		2 TOLL TRANSPORT	Freight Charges	\$ 593.92

EFT	DATE NAME	DESCRIPTION		AMOUNT
EFT162135	13/10/2022 TOLL TRANSPORT	Freight Charges	\$	62.08
EFT161791	29/09/2022 TONY WINDBERG	Artistic Services	\$	750.00
EFT161962	06/10/2022 TOTAL GREEN RECYCLING	Recycling Services Q20025	\$	3,952.71
EFT161689	23/09/2022 TOTALLY SPORTS AND SURF	Sporting Equipment / Promotional Gift Vouchers	Ψ S	150.00
EFT162136	13/10/2022 TOTALLY SPORTS AND SURF	Sporting Equipment / Promotional Gift Vouchers	\$ \$	1,027.30
EFT162137	13/10/2022 TOYOTA MATERIAL HANDLING AUSTRALIA PTY LTD	Plant Parts and Repairs	\$ \$	424.90
EFT162131	13/10/2022 T-QUIP	Plant Parts and Repairs	¢ ¢	157.45
EFT161692	23/09/2022 TRAFFIC FORCE	Traffic Control C21002(A)	φ \$	5,092.94
EFT161792	29/09/2022 TRAFFIC FORCE	Traffic Control C21002(A)	\$ \$	4,384.65
EFT161963	06/10/2022 TRAFFIC FORCE	Traffic Control C21002(A)	\$	4,558.97
EFT162139	13/10/2022 TRAFFIC FORCE	Traffic Control C21002(A)	¢ ¢	765.60
EFT161691	23/09/2022 TRAILBLAZERS	Uniforms / PPE / Gas Refill	\$ \$	37.65
EFT162138	13/10/2022 TRAILBLAZERS	Uniforms / PPE / Gas Refill	\$	211.60
EFT162012	13/10/2022 TREVOR BLY	Performance Fees	¢ ¢	750.00
EFT161964	06/10/2022 TREVORS CARPETS	Floor Covering Supply and Install	\$ \$	4,098.00
EFT161965	06/10/2022 TRUCK CENTRE WA PTY LTD	Plant Parts and Repairs	\$	5,703.68
EFT161694	23/09/2022 ULTIMATE POSITIONING GROUP PTY LTD	Asset Maintenance Services	¢ ¢	462.00
EFT162141	13/10/2022 UNITED TOOLS ALBANY	Hardware Supplies / Tools	\$ \$	14.00
EFT161696	23/09/2022 VERDEX EQUIPMENT PTY LTD	Plant Purchases - Waste	\$ \$	4,160.33
EFT161795	29/09/2022 VISTA ENERGY	Solar Installation - Vancouver Arts	\$ \$	3,605.01
EFT161672	23/09/2022 VJ & AE VAN DEN BERG	Books for Library	\$	160.00
EFT161796	29/09/2022 VOEGELER CREATIONS	Stock Items - Forts Store	\$	1,630.14
EFT161697	23/09/2022 VOLUNTEERING WA	VIRA Access Renewal	\$	165.00
EFT162020	13/10/2022 WA BUSH HONEY	Stock Items - Visitors Centre	\$	80.00
EFT161971	06/10/2022 WA HOLIDAY GUIDE PTY LTD	Bookeasy Fee	\$	910.20
EFT161700	23/09/2022 WA NATURALLY PUBLICATIONS	Stock Items - Visitors Centre	\$	409.65
EFT162144	13/10/2022 WA NATURALLY PUBLICATIONS	Stock Items - Visitors Centre	ŝ	637.83
EFT161698	23/09/2022 WALCON MARINE AUSTRALIA PTY LTD	Retention Claim - C21001	ŝ	13,782.64
EFT161699	23/09/2022 WANSLEA FAMILY SERVICES INCORPORATED	Community Development Funding	\$	3,000.00
EFT162146	13/10/2022 WARCA INC	WARCA Membership 22/23	\$	16,500.00
EFT161797	29/09/2022 WATER CORPORATION	Water Charges	\$	365.39
EFT162147	13/10/2022 WATER CORPORATION	Water Charges	\$	15,399.64
EFT162148	13/10/2022 WATER TECHNOLOGY PTY LTD	Hazard Mitigation Services Q21034	\$	21,066.71
EFT162149	13/10/2022 WAYFOUND	Design / Artwork Services	\$	3,080.00
EFT162150	13/10/2022 WELLINGTON AND REEVES	Rates Refund	\$	95.92
EFT161702	23/09/2022 WELLNESSWARES GROUP PTY LTD	Plant Parts	\$	926.75
EFT161808	29/09/2022 WESFARMERS LTD	Uniforms	\$	446.95
EFT161705	23/09/2022 WEST AUSTRALIAN NEWSPAPERS LIMITED	Albany Advertiser Subscription	\$	50.40
EFT162152	13/10/2022 WESTERN AUSTRALIAN LOCAL GOVERNMENT ASSOCIATION	Staff Training	Ψ .\$	1,804.00
EFT161704	23/09/2022 WESTERN AUSTRALIAN MUSEUM ALBANY	Event Management Services / Mowing Services	\$ \$	1,870.83
EFT162154	13/10/2022 WESTERN AUSTRALIAN MUSEUM ALBANY	Event Management Services / Mowing Services	Ψ .\$	2,500.00
EFT161811	05/10/2022 WESTERN AUSTRALIAN TREASURY CORPORATION	Loan Repayment	Ψ .\$	124,627.20
			Ψ	,

ELECTRONIC FUND TRANSFER PAYMENTS

EFT	DATE	NAME	DESCRIPTION	AMOUNT
EFT161800	29/09/2022	2 WESTERN POWER CORPORATION	Design and Installation of Light Shade	\$ 296.00
EFT161799	29/09/2022	2 WESTRAC EQUIPMENT PTY LTD	Plant Parts and Repairs	\$ 1,132.54
EFT161970	06/10/2022	2 WESTRAC EQUIPMENT PTY LTD	Plant Parts and Repairs	\$ 1,459.14
EFT162151	13/10/2022	2 WESTRAC EQUIPMENT PTY LTD	Plant Parts and Repairs	\$ 69.34
EFT162153	13/10/2022	2 WESTSHRED DOCUMENT DISPOSAL	Document Disposal Services	\$ 496.65
EFT161802	29/09/2022	2 WILD EYED PRESS PTY LTD	Stock Items - Visitors Centre	\$ 435.14
EFT161972	06/10/2022	2 WILDFLOWER SOCIETY OF WESTERN AUSTRALIA INC	Coastland Brochure	\$ 100.00
EFT161806	29/09/2022	2 WOODSLANE PTY LTD	Stock Items - Visitors Centre	\$ 808.47
EFT161706	23/09/2022	2 WOOLWORTHS GROUP LIMITED	Groceries For Daycare	\$ 568.84
EFT161804	29/09/2022	2 WOOLWORTHS GROUP LIMITED	Groceries For Daycare	\$ 566.68
EFT161973	06/10/2022	2 WOOLWORTHS GROUP LIMITED	Groceries For Daycare	\$ 639.36
EFT162155	13/10/2022	2 WOOLWORTHS GROUP LIMITED	Groceries For Daycare	\$ 665.26
EFT161809	29/09/2022	2 YUNGATHA PTY LTD	Sign Printing / Supply / Safety Equipment	\$ 2,937.00
EFT162159	13/10/2022	2 YUNGATHA PTY LTD	Sign Printing / Supply / Safety Equipment	\$ 2,805.00
EFT161709	23/09/2022	2 ZENITH LAUNDRY	Laundry Services	\$ 77.58
EFT161810	29/09/2022	2 ZENITH LAUNDRY	Laundry Services	\$ 13.71
EFT162160	13/10/2022	2 ZENITH LAUNDRY	Laundry Services	\$ 47.92
EFT161975	06/10/2022	2 ZIPFORM	Postage Charges	\$ 8,197.44

\$ 3,576,745.67

Document Number	Description	DATE SENT / RECEIVED
EDR22154088	Copy of Executed Document	16/09/2022
	Item: N/A	
	Re: EOI for funding for WALGA bin tagging program on behalf of South Coast Sustainable	
	Waste Alliance (Plantagenet, Denmark and Jerramungup).	
	Parties: EOI is regarded as memorandum of understanding	
	Signed By: Andrew Sharpe Chief Executive Officer (1 copy)	
EDR22154179	Copy of Executed Document	20/09/2022
	Item: N/A	
	Re: Application to Festivals Australia for The Maritime Festival 2023 for \$50,000 grant	
	Parties: Festivals Australia	
	Signed By: Andrew Sharpe, Chief Executive Officer	
EDR22154202	Copy of Executed Document	19/09/2022
	Item: N/A	
	Re: Customer funded works agreement with Water Corporation	
	Parties: Water Corporation	
	Signed By: Andrew Sharpe, Chief Executive Officer (1 copy)	
EDR22154286	Copy of Executed Document	23/09/2022
	Item: N/A	
	Re: Application for a regulation 4 authorisation to undertake works on public roads that are	
	located within national parks	
	Parties: Department of Biodiversity, Conservation and Attractions	
	Signed By: Andrew Sharpe, Chief Executive Officer (1 copy)	
EDR22154288	Copy of Executed Document	23/09/2022
	Item: N/A	
	Re: Building Application ALAC Water Tanks	
	Parties: N/A	
	Signed By: Andrew Sharpe, Chief Executive Officer (1 copy)	

Document Number	Description	DATE SENT / RECEIVED
EDR22154467	Copy Of Executed Document	29/09/2022
	Item: N/A	
	Re: Variation to grant agreement Regional Airports grant agreement for \$1,667,000.	
	Parties: City of Albany and Department of Transport	
	Signed By: Andrew Sharpe Chief Executive Officer	
EDR22154491	Copy of Executed Document	30/09/2022
	Item: N/A	
	Re: Local Emergency Management Arrangements (LEMA) - review and update August 2021	
	Certificate of Endorsement for use in both the public copy (not including annexes and also the	
	restricted copy (including annexes)	
	Parties: N/A	
	Signed By: Andrew Sharpe Chief Executive Officer (1 Copy)	
EDR22154551	Copy of Executed Document	03/10/2022
	Item: N/A	
	Re: Application only to DPLH for the Heritage Council of WA Stream 2 State Community	
	Heritage Grant for \$10,000 towards the interpretation work for Frenchman Bay Whaling Station	
	(Ruin) COA \$10,000 matching cash.	
	Parties: N/A	
	Signed By: Andrew Sharpe Chief Executive Officer (Online)	
EDR22154563	Copy of Executed Document	03/10/2022
	Item: N/A	
	Re: Request for supply of enrolment information to the WAEC	
	Parties: Application only	
	Signed By: Acting Chief Executive Officer Mr Paul Camins (1 Copy)	
EDR22154718	Copy of Executed Document	06/10/2022
	Item: N/A	
	Re: Application to DLGSCI for CSRFF 2022-23 Annual Forward Planning Grant for the Albany	
	Community Tennis Centre. \$489k (CSRFF); 4200k (Election Commitment); (Tennis Club); 642k	
	(City, \$542k cash and \$100k in-kind); \$73,000 Tennis Australia. Total project cost - \$1.466m	

Document Number	Description	DATE SENT / RECEIVED
	Parties: Application only	
	Signed By: Andrew Sharpe Chief Executive Officer (Online)	
EDR22155022	Copy of Executed Document	11/10/2022
	Item: N/A	
	Re: Application only to the Foundation for Rural and Regional Renewal (FRRR) for the	
	strengthening Rural Communities round 15 - EOI by 18 October followed by grant application -	
	Stage Audio and Vision for The Albany Town Hall - applying for \$\$50,000 leveraging \$40,000	
	Parties: Application only	
	Signed By: Andrew Sharpe Chief Executive Officer (Online)	
EDR22155095	Copy of Executed Document	12/10/2022
	Item: N/A	
	Re: Application only ATCO Communities Fund grant application for \$9,500 for Binalup Festival	
	2023.	
	Parties: Application only.	
	Signed By: Andrew Sharpe Chief Executive Officer (Online)	
EDR22155097	Copy of Executed Document	10/10/2022
	Item: N/A	
	Re: Development application - property is leased from the City. Proposed internal works to	
	office ceiling. King River Hall.	
	Parties: N/A	
	Signed By: Andrew Sharpe Chief Executive Officer (1 Copy)	
NCSR22154206	Copy of Common Seal Record	20/09/2022
	Item: N/A	
	Re: WA Museum Great Southern and Department of Planning Lands and Heritage to separate	
	reserve 4156 into two reserves	
	Parties: Department of Planning Lands and Heritage	
	Signed By: Andrew Sharpe, Chief Executive Officer and Dennis Wellington, Mayor (1 Copy)	

Document Number	Description	DATE SENT / RECEIVED
NCSR22154365	Copy of Common Seal Document	28/09/2022
	Item: N/A	
	Re: Final approval of scheme amendment No.12. Rezone Lot 1879 Davies Road, Lower Kalgan	
	from the 'General Agriculture' zone to the 'Rural Residential' zone.	
	Parties: N/A	
	Signed By: Andrew Sharpe, Chief Executive Officer and Dennis Wellington, Mayor (1 Copy)	
NCSR22154495	Copy of Common Seal Record	30/09/2022
	Item: N/A	
	Re: Assignment of lease over lease premises known as @ The Poolside Located At 35 Barker	
	Road, Albany (ALAC), Assignment of Licence Vending Machine Area ALAC Café. Lease Rental:	
	\$19,554.50 + Gst Per Annum. Deed Of Assignment of Lease Prepared by The City Lawyer at No	
	Cost to Council.	
	Parties:	
	Signed By: Andrew Sharpe, Chief Executive Officer and Dennis Wellington, Mayor (3 Copies of	
	Each)	
NCSR22154505	Copy of Common Seal Document	30/09/2022
	Item: N/A	
	Re: Council at Its meeting 27 April 2021, approved a new lease and licence for Commonwealth	
	of Australia represented by Geoscience Australia for global navigation satellite system facility	
	and operations at the Albany Regional Airport. Term of 10 years, with one further 10-year	
	option, commencing 1 June 2021. Rent Being \$10 plus gst per Annum. Deed prepared by City	
	Lawyer.	
	Parties: Commonwealth of Australia represented by Geoscience Australia.	
	Signed By: Andrew Sharpe, Chief Executive Officer and Dennis Wellington, Mayor (3 Copies)	
NCSR22154890	Copy of Common Seal Document	10/10/2022
	Item: N/A	
	Re: Signing of contract for C22011 - Panel of Suppliers - Extruded concrete kerbing &/or asphalt	
	Parties: Gordon Walmsley Pty Ltd Trading as Albany Asphalt Services	
	Signed By: Andrew Sharpe, Chief Executive Officer and Dennis Wellington, Mayor (2 Copies)	

F Common Seal Document N/A ning of contracts for C22013 - Rufus Street (Slk0.00 - 0.62) upgrade MC Civil Contractors By: Andrew Sharpe, Chief Executive Officer and Dennis Wellington, Mayor (2 Copies) F Common Seal Document N/A Signment of lease over lease on portion of reserve 22998 'Camp Kennedy' Perkins Beach forbay. Lease rental: \$10.00 + gst per annum f assignment of lease prepared by the City's Lawyer at no cost to Council. The Baptist Union of Western Australia Incorporated; and Camp Kennedy Inc. By: Andrew Sharpe, Chief Executive Officer and Dennis Wellington, Mayor (3 Copies) f Common Seal Document	10/10/2022
Aning of contracts for C22013 - Rufus Street (Slk0.00 - 0.62) upgrade MC Civil Contractors By: Andrew Sharpe, Chief Executive Officer and Dennis Wellington, Mayor (2 Copies) Common Seal Document V/A Signment of lease over lease on portion of reserve 22998 'Camp Kennedy' Perkins Beach Torbay. Lease rental: \$10.00 + gst per annum f assignment of lease prepared by the City's Lawyer at no cost to Council. The Baptist Union of Western Australia Incorporated; and Camp Kennedy Inc. By: Andrew Sharpe, Chief Executive Officer and Dennis Wellington, Mayor (3 Copies)	
MC Civil Contractors By: Andrew Sharpe, Chief Executive Officer and Dennis Wellington, Mayor (2 Copies) Common Seal Document V/A signment of lease over lease on portion of reserve 22998 'Camp Kennedy' Perkins Beach orbay. Lease rental: \$10.00 + gst per annum f assignment of lease prepared by the City's Lawyer at no cost to Council. The Baptist Union of Western Australia Incorporated; and Camp Kennedy Inc. By: Andrew Sharpe, Chief Executive Officer and Dennis Wellington, Mayor (3 Copies)	
By: Andrew Sharpe, Chief Executive Officer and Dennis Wellington, Mayor (2 Copies) Common Seal Document J/A Signment of lease over lease on portion of reserve 22998 'Camp Kennedy' Perkins Beach forbay. Lease rental: \$10.00 + gst per annum f assignment of lease prepared by the City's Lawyer at no cost to Council. The Baptist Union of Western Australia Incorporated; and Camp Kennedy Inc. By: Andrew Sharpe, Chief Executive Officer and Dennis Wellington, Mayor (3 Copies)	
F Common Seal Document I/A Signment of lease over lease on portion of reserve 22998 'Camp Kennedy' Perkins Beach Forbay. Lease rental: \$10.00 + gst per annum f assignment of lease prepared by the City's Lawyer at no cost to Council. The Baptist Union of Western Australia Incorporated; and Camp Kennedy Inc. By: Andrew Sharpe, Chief Executive Officer and Dennis Wellington, Mayor (3 Copies)	
I/A Signment of lease over lease on portion of reserve 22998 'Camp Kennedy' Perkins Beach Forbay. Lease rental: \$10.00 + gst per annum f assignment of lease prepared by the City's Lawyer at no cost to Council. The Baptist Union of Western Australia Incorporated; and Camp Kennedy Inc. By: Andrew Sharpe, Chief Executive Officer and Dennis Wellington, Mayor (3 Copies)	
Signment of lease over lease on portion of reserve 22998 'Camp Kennedy' Perkins Beach Forbay. Lease rental: \$10.00 + gst per annum f assignment of lease prepared by the City's Lawyer at no cost to Council. The Baptist Union of Western Australia Incorporated; and Camp Kennedy Inc. By: Andrew Sharpe, Chief Executive Officer and Dennis Wellington, Mayor (3 Copies)	10/10/2022
Forbay. Lease rental: \$10.00 + gst per annum f assignment of lease prepared by the City's Lawyer at no cost to Council. The Baptist Union of Western Australia Incorporated; and Camp Kennedy Inc. By: Andrew Sharpe, Chief Executive Officer and Dennis Wellington, Mayor (3 Copies)	10/10/2022
f assignment of lease prepared by the City's Lawyer at no cost to Council. The Baptist Union of Western Australia Incorporated; and Camp Kennedy Inc. By: Andrew Sharpe, Chief Executive Officer and Dennis Wellington, Mayor (3 Copies)	10/10/2022
The Baptist Union of Western Australia Incorporated; and Camp Kennedy Inc. By: Andrew Sharpe, Chief Executive Officer and Dennis Wellington, Mayor (3 Copies)	10/10/2022
By: Andrew Sharpe, Chief Executive Officer and Dennis Wellington, Mayor (3 Copies)	10/10/2022
	10/10/2022
f Common Seal Document	10/10/2022
	10/10/2022
I/A	
ed of Renewal and Variation of licence for Albany and Districts Cricket Association	
. Renewal to take up further term of 5 years in current licence commencing 1 October	
/ariation to remove Albany Junior Cricket Association Inc. as voluntarily dissolved and	
der ADCA. Deed of variation prepared by City Legal at no cost to Council.	
Albany and Districts Cricket Association Inc.	
By: Andrew Sharpe, Chief Executive Officer and Dennis Wellington, Mayor	
f Common Seal Document	12/10/2022
I/A	
e Deed of Easement of Water Corporation owned Lot 10 for the Albany Motorsports	
nergency access needs the signatures of the Mayor, CEO and affixing of the Common	
Water Corporation	
	I/A e Deed of Easement of Water Corporation owned Lot 10 for the Albany Motorsports nergency access needs the signatures of the Mayor, CEO and affixing of the Common

EXECUTED DOCUMENT AND COMMON SEAL RECORD

Document Number	Description	DATE SENT / RECEIVED
NCSR22155120	Copy of Common Seal Document	12/10/2022
	Item: N/A	
	Re: Condition – 2 subdivision 161254. 25 Suffolk Street, Mount Clarence. (Notification Under	
	Section 70a)	
	Parties: N/A	
	Signed By: Andrew Sharpe, Chief Executive Officer and Dennis Wellington, Mayor (1 Copy)	
NCSR22155124	Copy of Common Seal Document	12/10/2022
	Item: N/A	
	Re: Notification under Section 70a for strata subdivision 113-21 Lot 1 & 2 on SP 85455	
	regarding stormwater attention.	
	Parties: N/A	
	Signed By: Andrew Sharpe, Chief Executive Officer and Dennis Wellington, Mayor (1 Copy)	
NCSR22155202	Copy Of Common Seal Document	14/10/2022
	Item: N/A	
	Re: Re: Deed of restrictive covenant relating to subdivision clearance request for WAPC156338	
	Parties: N/A	
	Signed By: Andrew Sharpe, Chief Executive Officer and Dennis Wellington, Mayor (1 Copy)	

City of Albany DIRECTOR COMMUNITY SERVICES ALBANY HERITAGE PARK

For the Period Ended 30 September 2022	

For the Period Ended 30 September 2022									
•	2022/23 Current	2022/23 YTD	2022/23 YTD	2022/23 YTD	2021/2	2 2020/21	2019/20	2018/19	2017/18
ð	Budget	Budgets	Actuals	Variance	Actual	s Actuals	Actuals	Actuals	Actuals
TOTAL ALBANY HERITAGE PARK									
Operating Income	1,219,500	275,233	351,954	76,721	1,361,20	0 1,498,904	1,164,520	1,784,482	1,565,575
Purchase of Stock	(260,000)	(65,000)	(43,627)	21,373	(257,856) (231,912)	(183,802)	(312,925)	(260,065)
Operating Expenditure	(941,303)	(221,575)	(153,631)	67,944	(836,972) (751,318)	(810,091)	(808,269)	(658,290)
Net Operating Income/(Expense) before Indirect Costs	18,197	(11,342)	154,696	166,038	266,37	2 515,674	170,628	663,288	647,220
Indirect Costs	(878,805)	(199,429)	(186,983)	12,446	(823,042) (712,465)	(783,789)	(795,744)	(862,675)
Net Operating Income/(Expense)	(860,608)	(210,771)	(32,287)	178,484	(556,670) (196,792)	(613,162)	(132,456)	(215,455)
Capital Income	77,694	0	0	0		0 0	228,368	0	0
Capital Expenditure	(481,529)	(120,333)	(31,015)	89,318		0 (119,047)	(501,448)	0	(2,841)
Grand Total	(1,264,443)	(331,104)	(63,302)	267,802	(556,670) (315,839)	(886,242)	(132,456)	(218,296)

\$	2022/23 Current Budget	2022/23 YTD Budgets	2022/23 YTD Actuals	2022/23 YTD Variance	2021/22 Actuals	2020/21 Actuals	2019/20 Actuals	2018/19 Actuals	2017/18 Actuals
NATIONAL ANZAC CENTRE									
Operating Income	850,000	174,387	198,232	23,845	853,491	1,016,016	778,039	1,185,681	1,037,295
Operating Expenditure	(556,691)	(124,905)	(94,768)	30,137	(470,303)	(400,999)	(445,512)	(463,555)	(358,723)
Net Operating Income/(Expense) before Indirect Costs	293,309	49,482	103,464	53,982	383,188	615,017	332,527	722,126	678,572
Indirect Costs	(225,076)	(47,403)	(43,000)	4,402	(195,305)	(179,902)	(181,245)	(202,545)	(212,913)
Net Operating Income/(Expense)	68,233	2,080	60,464	58,384	187,883	435,116	151,282	519,580	465,659
Capital Expenditure	(373,835)	(93,420)	0	93,420	0	(119,047)	(237,118)	0	0
Total	(305,602)	(91,341)	60,464	151,804	187,883	316,068	(85,836)	519,580	465,659

3	2022/23 Current Budget	2022/23 YTD Budgets	2022/23 YTD Actuals	2022/23 YTD Variance	2021/22 Actuals	2020/21 Actuals	2019/20 Actuals	2018/19 Actuals	2017/18 Actuals
RETAIL									
Sales	325,000	69,008	129,327	60,319	445,876	436,752	344,636	517,603	473,006
Purchase of Stock	(260,000)	(65,000)	(43,627)	21,373	(257,856)	(231,912)	(183,802)	(312,925)	(260,065)
Sales less Stock	65,000	4,008	85,700	81,692	212,941	204,678	160,834	204,678	212,941
Operating Expenditure	(239,512)	(53,379)	(40,434)	12,945	(255,165)	(238,996)	(243,957)	(247,979)	(211,878)
Net Operating Income/(Expense) before Indirect Costs	(174,512)	(49,371)	45,266	94,637	(42,224)	(34,319)	(83,123)	(43,301)	1,063
Indirect Costs	(201,391)	(46,369)	(45,079)	1,290	(193,622)	(165,892)	(188,779)	(185,980)	(200,768)
Net Operating Income/(Expense)	(375,903)	(95,740)	187	95,927	(235,846)	(200,211)	(271,902)	(229,281)	(199,705)
Total	(375,903)	(95,740)	187	95,927	(235,846)	(200,211)	(271,902)	(229,281)	(199,705)

\$ Fortress	2022/23 Current Budget	2022/23 YTD Budgets	2022/23 YTD Actuals	2022/23 YTD Variance	2021/22 Actuals		2019/20 Actuals	2018/19 Actuals	2017/18 Actuals
Operating Income	1,000	749	917	168	8,542	5,535	9,368	19,279	11,671
Operating Expenditure	(145,100)	(43,291)	(18,429)	24,862	(111,504)	(111,322)	(120,622)	(96,735)	(87,689)
Net Operating Income/(Expense) before Indirect Costs	(144,100)	(42,542)	(17,512)	25,030	(102,962)	(105,787)	(111,254)	(77,456)	(76,018)
Indirect Costs	(225,846)	(52,763)	(49,323)	3,440	(216,644)	(183,117)	(206,381)	(203,237)	(224,179)
Net Operating Income/(Expense)	(369,946)	(95,305)	(66,835)	28,470	(319,606)	(288,904)	(317,635)	(280,693)	(300,197)
Capital Income	77,694	0	0	0	C	0	228,368	0	0
Total	(292,252)	(95,305)	(66,835)	28,470	(319,606)	(288,904)	(89,267)	(280,693)	(300,197)

\$ ALBANY HERITAGE PARK PRECINCT	2022/23 Current Budget	2022/23 YTD Budgets	2022/23 YTD Actuals	2022/23 YTD Variance		2021/22 Actuals	2020/21 Actuals	2019/20 Actuals	2018/19 Actuals	2017/18 Actuals
Operating Income	43.500	31.089	23.478	(7,611)		53.291	40.600	32.477	61.920	43.603
	43,300		23,478	(7,011)			.,	- /	01,320	
Operating Expenditure	0	0	0	0		0	0	0	0	0
Net Operating Income/(Expense) before Indirect Costs	43,500	31,089	23,478	(7,611)		53,291	40,600	32,477	61,920	43,603
Indirect Costs	(226,492)	(52,895)	(49,581)	3,314		(217,471)	(183,555)	(207,384)	(203,981)	(224,815)
Net Operating Income/(Expense)	(182,992)	(21,806)	(26,103)	(4,297)		(164,180)	(142,955)	(174,907)	(142,062)	(181,213)
Capital Expenditure	(107,694)	(26,913)	(31,015)	(4,102)		0	0	(264,330)	0	(2,841)
Total	(290,686)	(48,719)	(57,118)	(8,399)	_	(164,180)	(142,955)	(439,237)	(142,062)	(184,053)



REPORT ITEM



National Anzac Centre CCS Committee Q1 2022/23 Update

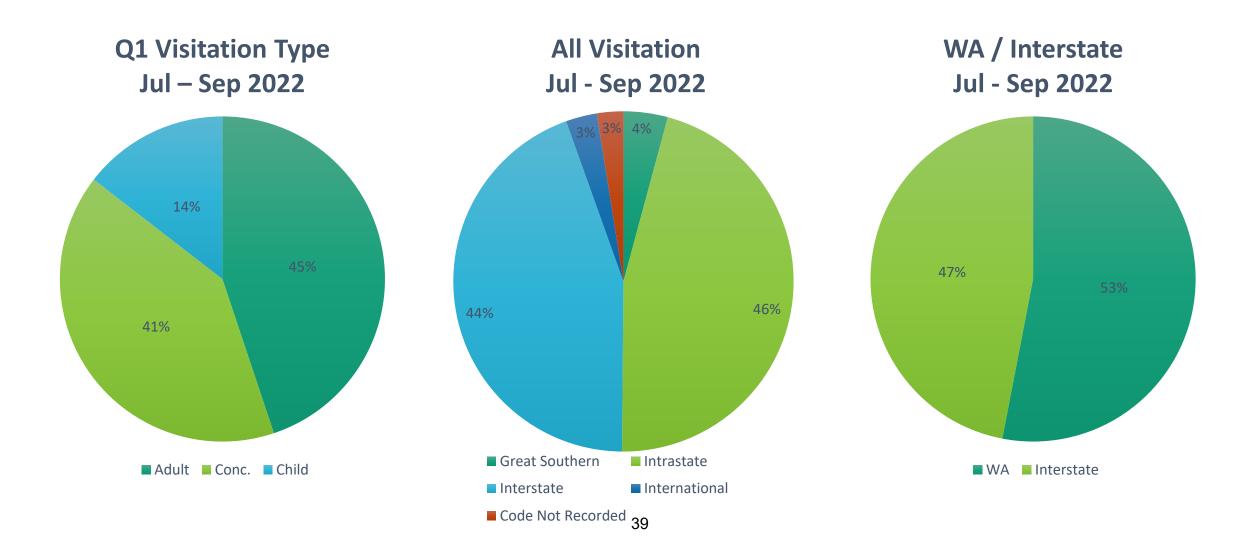


NATIONAL ANZAC CENTRE VISITATION Q 1

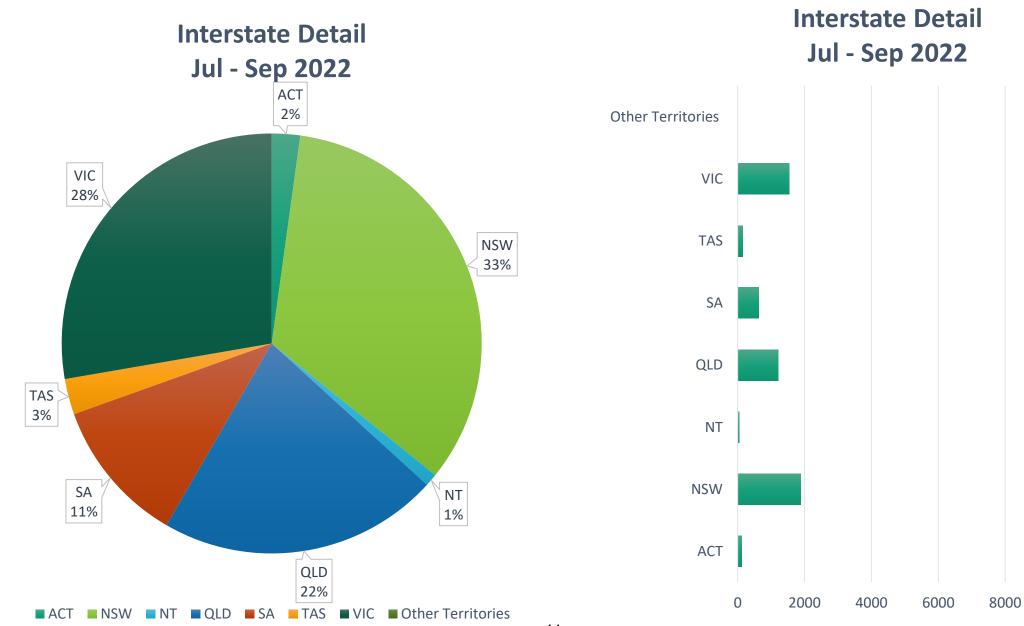
	Jul	Aug	Sep	Oct	Nov	Dec	Jan	Feb	Mar	Apr	May	June	Totals
	Jui	745	JCP			Dee	Jun		IVICI		Iviay	June	Iotais
2014/15	0	0	0	0	10 001	6 433	9 778	5 855	8 735	11 246	5 707	3 420	61 175
2015/16	5 047	3 402	5 575	6 646	5 442	5 714	9 777	4 526	7 444	6 945	3 905	3 264	67 687
2016/17	4 300	2 928	5 616	6 016	4 440	5 123	7 639	4 192	5 751	7 534	4 143	2 952	60 634
2017/18	3 927	3 296	6 242	6 576	4 100	4 721	7 336	4 305	5 430	7 228	3 765	2 383	59 309
2018/19	3 329	2 620	5 324	6 760	4 950	4 868	8 078	5 006	8 303	10 289	3 424	2 514	65 465
2019/20	3 327	3 095	5 005	6 427	3 776	4 643	7 092	3 606	3 731	0	0	1 651	42 353
2020/21	4 798	2 795	4 592	5 914	3 840	4 974	8 199	3 213	5 171	7 426	4 226	3 400	58 548
2021/22	4 150	2 412	4 186	5 315	3 985	4 420	7 042	2 961	3 309	5 720	3 204	2 905	49 609
2022/23	3 728	3 364	5 521										
TOTAL													477,393



NATIONAL ANZAC CENTRE VISITATION Q1



Grea	Souther	n / Rest of V	NA			West			alian R		S	
2022/23	July	Aug	Sept	Total	Great Southern		Jui	- Set	0 2022			
Great Southern					Southwest							
Rest of WA	189	147	194	530	Peel							
	2,256	1,272	2,265	5,793		_						
Aus	tralian / I	nternation	al		Wheatbelt Gold Fields / Esp							
					Midwest							
2022/23 Australian	July	Aug	Sept	Total	Gascoyne							
	3,560	3,177	5,186	11,923	Pilbara							
International					Kimberly							
	125	89	160	374		0 2	000	4000	6000	8000	10000	12000



Visitation - Financial Year Comparisons 2020/21 - 2022/23

REPORT ITEM CCS490 REFERS



■ 2020/21 ■ 2021/22 ■ 2022/23



NAC / Store % of Total Revenue Q1

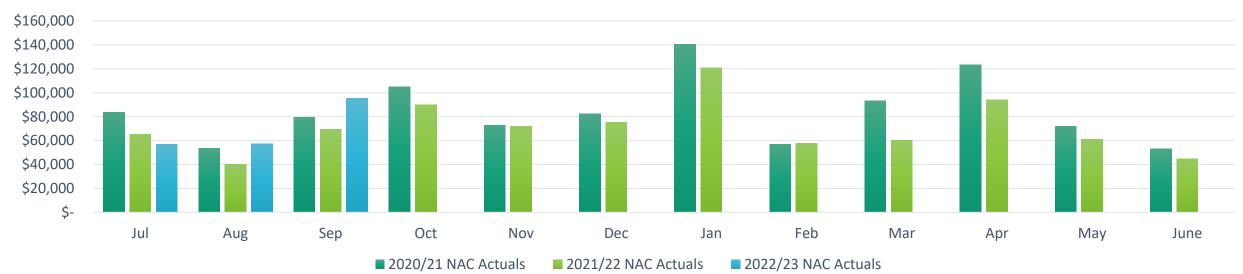
REPORT ITEM CCS490 REFERS

100% 90% Sep, \$49,341 Aug, \$33,099 Jul, \$35,227 80% 70% 60% 50% 40% Sep, \$95,289 Aug, \$57,436 Jul, \$56,822 30% 20% 10% 0% Jul Aug Sep

■ NAC 2022 ■ FS 2022

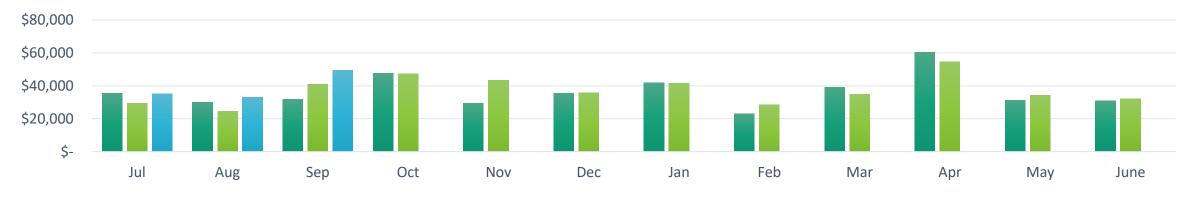


NAC Revenue - Financial Year Comparisons 2021/22 - 2022/23



Store Revenue - Financial Year Comparisons

2021/22 - 2022/23



■ 2020/21 Store Actuals ■ 2021/2**44**tore Actuals ■ 2022/23 Store Actuals

LEAGUE OF LOCAL LEGENDS UPDATE Q1

- In August 2020 the NAC changed to new Point of Sale software – from Centaman to Vend.
- Vend counts LLL household Memberships, not individual people.
- When the LLL data was transferred over to Vend (Aug 2020), the number associated with the program changed from 5361 people to 2736 memberships (households).
- At 30 September, the LLL Program has a total of **7,547** memberships / households.

Visitation 22/23	Q1	Q2	Q3	Q4	Totals
	Jul - Sep 2022	Oct - Dec 2022	Jan - Mar 2023	Apr - Jun 2023	Totals
New household					
Memberships	392				392
Visits by a League					
of Local Legend	427				427
Accompanying					
paying Visitors	193				193

REPORT ITEM CCS490 REFERS

LEAGUE OF LOCAL LEGENDS

WHAT IS IT?

The League of Local Legends provides the Great Southern community with unique opportunities to access the award winning National Anzac Centre. It's free to join and the only requirement is that you reside within the shires of the Great Southern!

WHAT DO YOU GET?

- Receive free entry to the National Anzac Centre until June 30, 2021
- The paying visitors chaperoned by a member receive a 10% discount on entry to the National Anzac Centre
- Receive a 10% discount on purchases at the Forts Store Boutique
- Receive VIP newsletters about a range of exciting events and programs we will be running for our local legends

Register at nationalanzaccentre.com.au/locallegends



Mon - Sun 9.00am - 5.00pm 67 Forts Road Albany WA 6330





45

Q1 2022/21 HIGHLIGHTS

- Exceeded 477,393 visitors since opening.
- Local Legends program household memberships 7,547 continuing free entry to all Great Southern residents.
- Great Southern visitation made up 8.4% of overall WA visitation.
- 12 schools/groups visited, consisting of 430 students.
- 446 Amazing South Coast Passes sold (3 way pass) now sold through iVenture as a digital pass
- 996 people participated in the Princess Royal Fortress tours, facilitated by volunteers.
- O cruise ship visits/Gun salutes due to COVID.
 First ships to arrive from Oct 2022
- Phase 2 NAC refresh commenced, developing project scope and quoting obtained for priority works – reflection Pool and Loan renewals.
- Works commenced on the Barracks Building, telling the continued story of PRF (Funding received from Saluting Their Service Commemorative Grants Program - \$77,694)








2022/2021 Focus

- Implementation of Marketing Plan
- Marketing the experience visiting the NAC PRF & Forts Store
- Take away beverage options for visitors onsite
- Local & Intrastate advertising campaigns
- Planning for new precinct wider interpretive technology
- o Iventure flexi pass involvement
- o Albany Heritage Park Master Planning
- Works completed on PRF Barracks room, the continued story of PRF (Saluting Their Service Commemorative Grants)
- Gun emplacement maintenance works in consultation with RAN in-kind works.
- Implementation of Phase 2 Refresh of National Anzac Centre, in partnership with WA Museum





Thank you



1. Proposed major changes to *Actions* list *(throughout CBP)*

Existi	ng Action	Propos	ed change (new Actions in red)	Rationale	Responsible
1.5.3	Facilitate engagement with the Noongar community to identify key projects as part of the Bicentennial Project.	9.1.5	Provide for the delivery of the Bicentennial Project, ensuring cultural recognition and inclusion that is informed by the local Noongar community.	Primarily concerned with Outcome 9, so relocated to 'Place' Pillar. Bicentennial a major project that does not have its own Action.	Manager Community Relations
4.1.7	Provide implementation of the Mounts Master Plan, including the Regional Botanical Gardens.		(Remove)	Consolidate with 8.1.2 (below)	Manager Major Projects
N/A		7.1.4	Facilitate delivery of the Local Planning Scheme No. 2	Facilitate oversight of CEO KPIs	Manager Building and Planning Services
8.1.2	Facilitate improved connection between significant precincts such as waterfront, CB, Museum, Middleton Beach and the Mounts.	8.1.2	Provide implementation of the Mounts Master Plan, including the Regional Botanical Gardens, CBD, museum, Middleton Beach, Mounts, and waterfront.	Mounts Master Plan provides for improved connection between these areas i.e. Actions 4.1.7 and 8.1.2 very similar	Manager Major Projects
N/A		9.1.4	Provide for the City of Albany Arts, Culture & Heritage Plan	To facilitate accountability of relevant actions arising from new <i>Great Southern Arts, Culture and Heritage Strategy</i>	Manager Arts and Culture
N/A		11.1.7	Provide a feasibility study for the expansion of the Albany Airport	Facilitate oversight of CEO KPIs	Manager Governance and Risk
N/A		13.1.5	Provide for the implementation of the City's Integrity Framework	Now mandatory for LG - added to facilitate Council oversight & improve community awareness	Manager Governance and Risk
N/A		13.1.6	Facilitate the 2022 Ward Review	Facilitate oversight of CEO KPIs	Manager Governance and Risk
N/A		14.1.6	Provide an Integrated Business Solution to replace the City's legacy system	Facilitate oversight of CEO KPIs & implementation of now completed ICT Strategy	Manager ICT

2. Proposed changes to preamble *Resourcing the Plan (page 37)*

Existing wording	Proposed changes	Rationale
City services, facilities and special projects are funded through various revenue streams. This includes grants from Federal and State Government, funding from bodies such as Lotterywest, rates, fees and charges, and cash reserves. Long term financial planning and annual budgeting is undertaken to responsibly manage expenditure.	City services, facilities and special projects are funded through various revenue streams. In providing essential services, the most important of these streams is revenue from the City's own operating activities, including rates, fees and charges, and cash reserves. Rates alone typically comprise about 60% of operational revenue. Other revenue streams sourced through State and Federal Government fund programs that support infrastructure, events, tourism, community inclusion, and mental health to enhance the liveability of the Great Southern. Long term financial planning and annual budgeting ensures the responsible management of expenditure, and together with the dutiful administration of the City's workforce and organisational risk, operate to preserve and enhance value for ratepayers and service-users.	Communicate the relative importance of rates as a revenue stream.

3. Proposed changes to An effective workforce (page 37)

An effective workforce With 331 full and part time employees, the City is one of Albany's largest employers. The City has a strong focus on being inclusive and diverse. About 48% of the workforce is male and 52% female. The median age of the workforce is 46 years, with 4.5% aged 24 years or younger, and 41% aged 50 years or older. About 3% of workers are Indigenous Australians.	Directorate	Full time	Part time	Total
	Office of the CEO	10	2	12
	Community Services	36	60	96
In addition, a large number of casual staff and volunteers contribute to making Albany amazing. We have hundreds of volunteer firefighters and people who help with local community events at volunteers who support local bushfire brigades, community events, campgrounds, the Albany Heritage Park, the Albany Public Library, and more.	Infrastructure, Development and Environment	136	20	156
	Corporate and Commercial Services	50	17	67

Learn more about our people and what they do by viewing the Your City videos				
at <u>www.albany.wa.gov.au</u> .	Total employees	232	99	331

4. Proposed changes to Managing risk (page 37)

Risk management is an essential process for avoiding unnecessary loss and service disruption, realising opportunities, and facilitating continuous improvement. The City of Albany's Risk and Opportunity Framework is aligned with the Australian Standard for Risk (AS/NZA ISO: 31000:2018), which provides best-practice in the systematic identification and management of organisational risk. This approach assists the City in embedding a culture of awareness and accountability for risk such that it becomes a key factor in decision making at all levels of the organisation.

The City's current risks centre on:

- 1. Ensuring adequate and adaptable Pandemic Response and Business Continuity Plans.
- 2. Promoting workplace health and safety, including continued access to Employee Assistance Programs.
- 3. Developing regional economic partnerships to improve outcomes for local producers and businesses.
- 4. Preserving and renewing critical infrastructure in a cost-effective manner.

Over the next two years, The focus for the City's Risk Management Team is on consolidating the City's risk management processes into an enterprise-wide system, as well as educating risk practitioners on the process and benefits of organisational coordination through the Framework.